

# **OMICS GROUP**



OMICS Group International through its Open Access Initiative is committed to make genuine and reliable contributions to the scientific community. OMICS Group hosts over **400** leading-edge peer reviewed Open Access Journals and organizes over **300** International Conferences annually all over the world. OMICS Publishing Group journals have over **3 million** readers and the fame and success of the same can be attributed to the strong editorial board which contains over **30000** eminent personalities that ensure a rapid, quality and quick review process. OMICS Group signed an agreement with more than **1000** International Societies to make healthcare information Open Access.

#### **OMICS** Journals are welcoming Submissions

OMICS Group welcomes submissions that are original and technically so as to serve both the developing world and developed countries in the best possible way.

OMICS Journals are poised in excellence by publishing high quality research. OMICS Group follows an Editorial Manager® System peer review process and boasts of a strong and active editorial board.

Editors and reviewers are experts in their field and provide anonymous unbiased and detailed reviews of all submissions.

anonymous, unbiased and detailed reviews of all submissions. The journal gives the options of multiple language translations for all the articles and all archived articles are available in HTML, XML, PDF and audio formats. Also, all the published articles are archived in repositories and indexing services like DOAJ, CAS, Google Scholar, Scientific Commons, Index Copernicus, EBSCO, HINARI and GALE.

For more details please visit our website: <a href="http://omicsonline.org/Submitmanuscript.php">http://omicsonline.org/Submitmanuscript.php</a>



#### Journal of Marine Science: Research & Development

#### **NAGENDRA SASTRY YARLA**

Department of Biochemistry
GITAM UNIVERSITY
India




#### **Editorial Board Member**

Journal of Marine Science: Research & Development



#### **BIOGRAPHY**

Dr. Sastry has completed his Secondary School Education from Board of Secondary Education, Andhra Pradesh in 2003 with 80 percentage and studied his Higher Secondary Education from Board of Intermediate Education, Andhra Pradesh in 2005 with 60 percentage and got into his BSc in Biotechnology, Biochemistry and Microbiology from Andhra University in 2008 with 68 percentage and achieved his masters M.Sc Biochemistry from GITAM University, Visakhapatnam in 2011 with 8.68 CGPA and currently doing his PhD in Gitam university, Visakhapatnam, India



#### RESEARCH INTEREST





- ➤ Cancer therapeutics
- > Human Infections
- **≻**Immunology
- **≻**Phytochemistry
- **≻**Pharmacology
- **≻**Enzymology
- ➤ Drug Design.



# Pharmacology

#### **DEFINITIONS:**

**Pharmacology** is the study of how drugs exert their effects on living systems.

Pharmacologists work to identify drug targets in order to learn how drugs work. Pharmacologists also study the ways in which drugs are modified within organisms.

In most of the pharmacologic specialties, drugs are also used today as tools to gain insight into both normal and abnormal function.

# Pharmacology

**Divisions of Pharmacology** 

- Pharmacokinetics
- Pharmacodynamics
- Pharmacogenomics



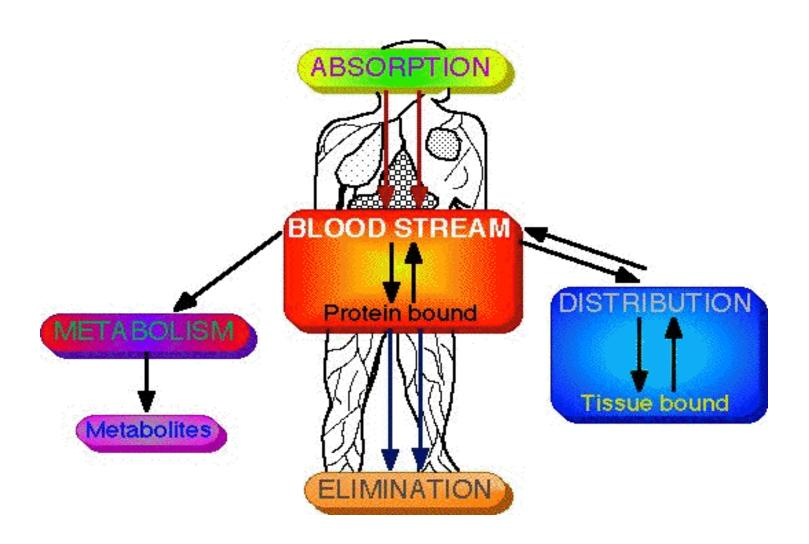
## **Pharmacokinetics**

Is what the body does to the drug.

The magnitude of the pharmacological effect of a drug depends on its concentration at the site of action.

- Absorption
- Distribution
- Metabolism
- Elimination

# **Pharmacokinetics**

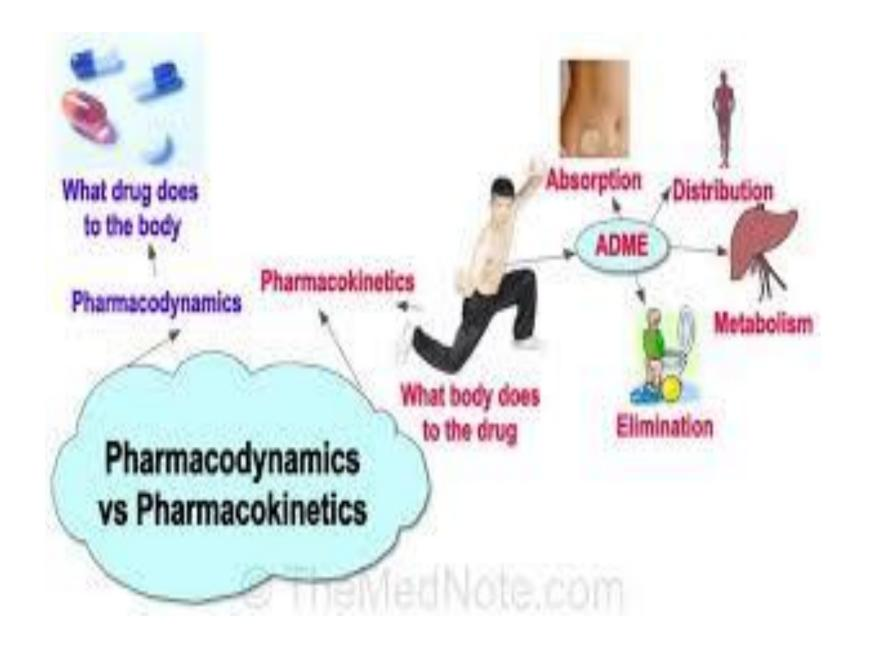


# Pharmacodynamics

Is what the drug does to the body.

Interaction of drugs with cellular proteins, such as receptors or enzymes, to control changes in physiological function of particular organs.

- Drug-Receptor Interactions
  - Binding
- Dose-Response
  - Effect
- Signal Transduction
  - Mechanism of action, Pathways



# **Pharmacogenetics**

Area of pharmacology concerned with unusual responses to drugs caused by genetic differences between individuals.

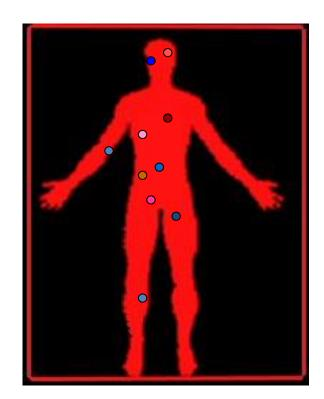
Responses that are not found in the general population, such as general toxic effects, allergies, or side effects, but due to an inherited trait that produces a diminished or enhanced response to a drug.

- Differences in Enzyme Activity
  - Acetylation polymorphism
  - Butylcholinesterase alterations
  - Cytochrome P450 aberration

# Drugs

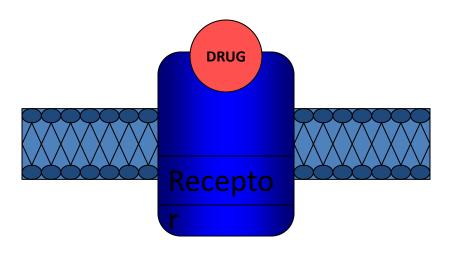
**Drugs** can be defined as chemical agents that uniquely interact with specific target molecules in the body, thereby producing a biological effect.

**Drugs** can be stimulatory or inhibitory



### Drugs

 Drugs, as well as hormones, neurotransmitter, autocoids and toxins can make possible the transfer of information to cells by interaction with specific receptive molecules called "receptors".



# **Drugs**

- Drugs interact with biological systems in ways that mimic, resemble or otherwise affect the natural chemicals of the body.
- Drugs can produce effects by virtue of their acidic or basic properties (e.g. antacids, protamine), surfactant properties (amphotericin), ability to denature proteins (astringents), osmotic properties (laxatives, diuretics), or physicochemical interactions with membrane lipids (general and local anesthetics).



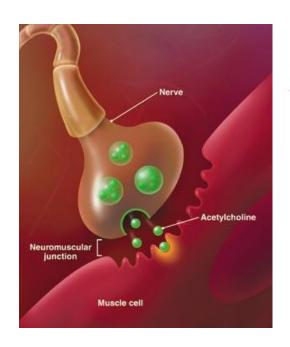
## Receptors

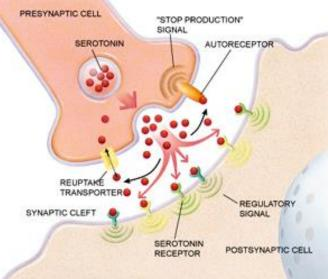
Most drugs combine (bind) with specific receptors to produce a particular response. This association or binding takes place by precise physicochemical and steric interactions between specific groups of the drug and the receptor.

- 1. Proteins
  - a. Carriers
  - b. Receptors
    - i. G protein-linked
    - ii. Ligand gated channels
    - iii. Intracellular
  - c. Enzymes
- 2. DNA

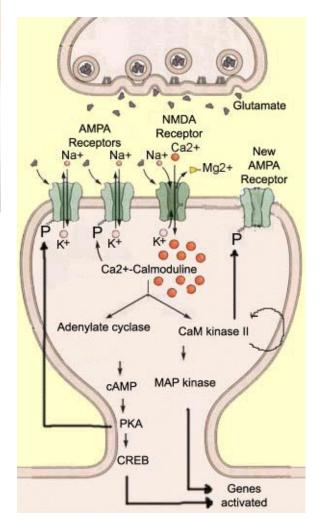
Endogenous compounds act on their

Receptors





Neurotransmitter
Neuropeptides
Hormones
Ions



### Receptor

#### **Classification of Receptors**

- 1) Pharmacological
- Mediator (i.e. Insulin, Norepinephrine, estrogen)
- 2) Biophysical and Biochemical
- Second messenger system (i,.e. cAMP, PLC, PLA)
- 3) Molecular or Structural
- Subunit composition (i.e. 5HT1A)
- 4) Anatomical
- Tissue (i.e muscle vsganglionicnAChRs)
  - Cellular (i.e. Membrane bound vs Intracellular)

### Types of Receptors

#### MEMBRANE BOUND RECEPTORS

- G-Protein-linked receptors
   Serotonin, Muscarinic, Dopaminergic, Noradrenergic
- Enzyme receptors
   Tyrosine kinase
- Ligand-gated ion channel receptors Nicotinic, GABA, glutamate

#### INTRACELLULAR AND NUCLEAR RECEPTORS

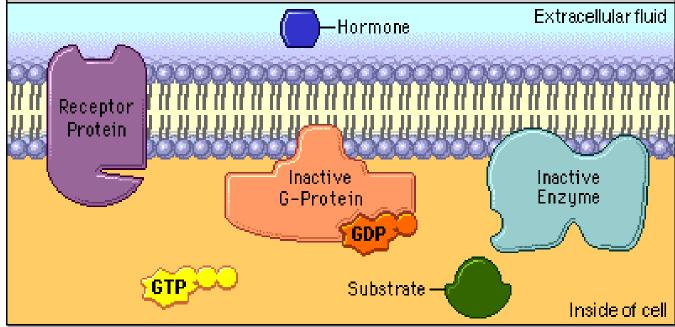
- Hormone receptors
- Autocoid receptors
- Growth factors receptors
- Insulin receptors

# G Protein-linked Receptors

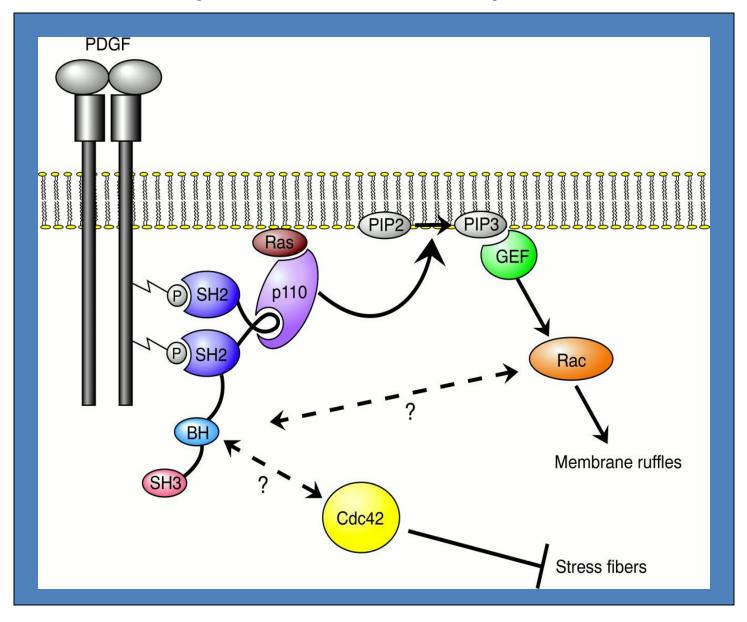
Step 1. A hormone travels through the circulatory system to cells throughout the body. When the hormone finds a specific receptor protein, it binds to the extracellular side of the receptor, causing a conformational change in the protein that affects its intracellular shape.

Extracellular flu

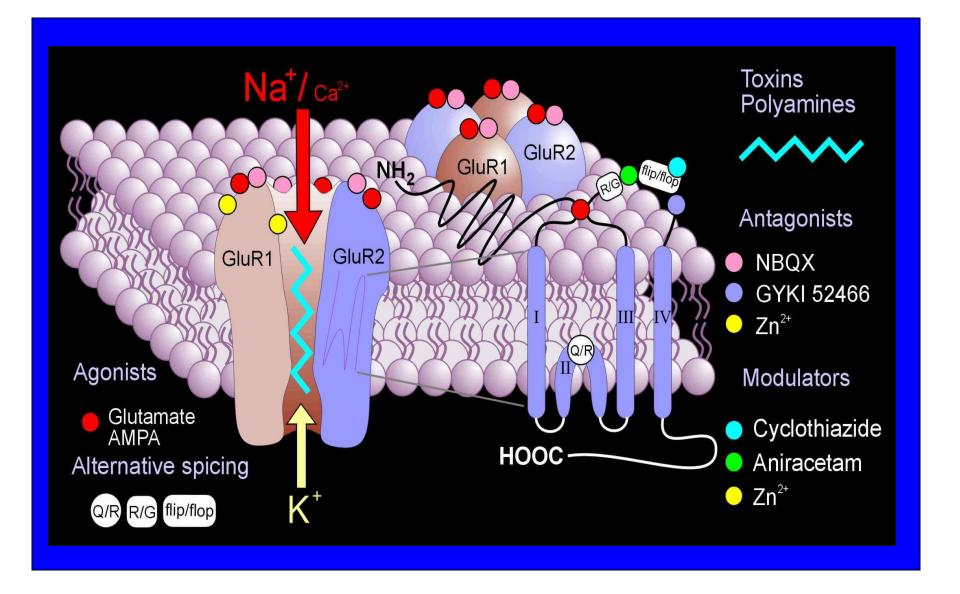
Hormone



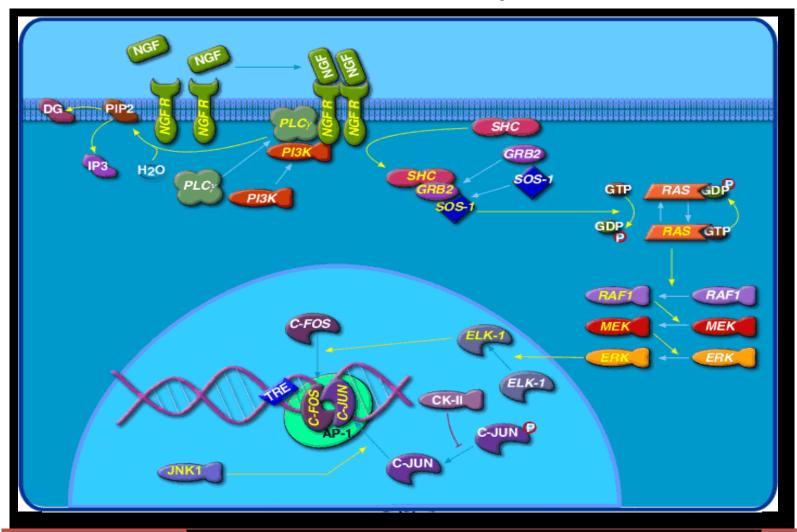
# **Enzyme-like Receptors**



### Ligand-gated Ion-Channel Receptors



## **Nuclear Receptors**



Steroid hormones Retinoids Thyroid hormone Vitamin D Ecdysone

NGFI-B SF-1

HNF4

### Pharmacology Related Conferences




- 2<sup>nd</sup> International Summit on Clinical Pharmacy December 2-3, 2014 San Francisco, USA
- World Congress on Pharmacology July 20-22, 2015 Brisbane, Australia
- •4<sup>th</sup> International Conference and Exhibition on Neurology & Therapeutics July 27-29, 2015 Rome, Italy
- •4<sup>th</sup> Global Summit on Toxicology August 24-26, 2015 Philadelphia, USA
- •<u>3rd International Conference on Clinical Pharmacy</u> December 7-9, 2015 Atlanta, USA<u>I</u>
- •<u>nternational Conference and Expo on Parenterals and Injectables</u> August 17-19, 2015 Chicago, USA
- American Veterinary Congress August 31-September 02, 2015 Florida, USA
- Asia Pacific Pharma Congress July 13-15, 2015 Beijing, China
- American Pharma Congress August 03-05, 2015 Philadelphia, USA
- Pharma Middle East November 02-04, 2015 Dubai, UAE
- Euro Veterinary Congress November 16-18, 2015 Nice, France

## **Approved By**

Nagendra sastry Yarla. M.Sc (PhD)

#### **E-signature:**



#### OMICS Group Open Access Membership

OMICS publishing Group Open Access Membership enables academic and research institutions, funders and corporations to actively encourage open access in scholarly communication and the dissemination of research published by their authors.

For more details and benefits, click on the link below: http://omicsonline.org/membership.php

