Research Article Open Access

# Epidemiology of Tuberculosis in Bahrain and Pre-employment Screening

Safaa AlKhawaja<sup>1\*</sup>, Ebrahim Al Romaihi<sup>2</sup>, Wafaa AlJowder<sup>3</sup>, Nashwa Fawzy Abd El Moez Azam<sup>4</sup> and Nermin K Saeed<sup>5</sup>

<sup>1</sup>Salmaniya Medical Center, Ministry of Health, Kingdom of Bahrain

<sup>2</sup>National TB Program, Ministry of Health, Kingdom of Bahrain

<sup>3</sup>ALRazi Pre-employment Center Medical Commission, Ministry of Health, Kingdom of Bahrain

<sup>4</sup>Department of Microbiology, High Institute of Public Health, Alexandria University, Egypt

<sup>5</sup>Department of Microbiology, Salmaniya Medical Center, Ministry of Health, Kingdom of Bahrain

\*Corresponding author: Safaa Alkhawaja, Infectious Diseases Consultant, Salmaniya Medical Center, Ministry of Health, PO.Box 12, Kingdom of Bahrain, Tel: +97339733356; E-mail: skhawaja@health.gov.bh

Received Date: February 01, 2018; Accepted Date: February 15, 2018; Published Date: February 22, 2018

Copyright: © 2018 AlKhawaja S, et al. This is an open-access article distributed under the terms of the Creative Commons Attribution License, which permits unrestricted use, distribution, and reproduction in any medium, provided the original author and source are credited.

#### **Abstract**

**Objective:** Evaluate the epidemiology of tuberculosis (TB) in Bahrain over the past 10 years and review the local policy of pre-employment screening strategy for and treatment of latent tuberculosis infection.

Methods: Retrospective review of TB surveillance data in ministry of health during the period (2007 – 2016).

**Results:** The annual incidence of TB in Bahrain reduced significantly from 34/100,000 in 2007 to 11/100,000 population in 2016. There was a total of 2,440 reported TB cases during the study period; majority of cases (82%) were Non-Bahrainis, 68% were males and 60% had pulmonary disease.

**Conclusion:** TB incidence in Bahrain is declining, and majority of cases are among male expatriates which reemphasize the importance of pre-employment screening among foreign workers as the main preventive element in TB control program in Bahrain in order to identify most immigrants with latent tuberculosis, thereby preventing substantial numbers of future cases of active disease.

**Keywords:** Tuberculosis; Miliary; Meningitis; Pre-employment; Screening; PPD

## Introduction

The evolving epidemiology of TB in most middle to high-income countries particularly those with high rate of immigrants is driven mostly by migration of individuals from countries with a high burden of TB disease, such as sub-Saharan Africa and the Indian subcontinent [1] and by the reactivation of latent tuberculosis infection that was acquired before migration [2]. These factors result in a high incidence of tuberculosis in immigrants in the first 2–5 years after migration (with about 50% of foreign-born cases presenting in the first 5 years after migration), which then decreases over time [3].

TB in Bahrain remains a public health concern. Although TB incidence has fallen over the last years [4-6] there is increasing concern that these declines may not be sustained. Whilst TB notifications in Bahrain among local-born nationals continue to fall, those from the foreign-born migrant population are worrying, as their proportion in Bahrain population continue to increase year on year [7]. As a result, foreign workers who make up a big proportion of the our population in Bahrain, they also disproportionately bear the burden of TB disease accounting for around 80% of TB cases as shown in most previous epidemiological studies in Bahrain [4-6] and this might adversely affect TB control in Bahrain considering the vast influx of foreign workers from TB endemic countries.

There is a lot of uncertainty about the ideal recommendation of screening program for expatriate coming from high TB burden countries and residing in low TB burden countries. Many previous published international studies have disclose this fact and found marked heterogeneity in the national guidelines followed by different countries for TB screening of immigrants [8-13]; both in which immigrants are screened, and how they are screened [14-20].

The pre-employment screening program in Bahrain for expatriate offering two different components based on the work category of the expatriate. Domestic workers (housemaids and domestic drivers) are usually subjected to more comprehensive screening program that include chest X-ray and PPD testing, while other foreign workers like laborer are subjected to limited screening that include chest X-ray only.

The rationale supporting TB screening approach remains a matter of debate, especially because local data are scarce for the prevalence of latent infection in new immigrants and the uncertainty about the optimum cutoff for a positive skin test in the context of previous BCG vaccination, which is the routine practiced in most countries with high TB burden.

We did this retrospective study to review the epidemiology of TB in Bahrain, concentrating on the contribution of Non Nationals, and to review the current practice of screening for latent infection at entry to Bahrain.

#### Material and Methods

In the kingdom of Bahrain; we have efficient surveillance program obliged mandatory reporting system of most communicable diseases including TB, its notification for new cases to public health directorate in ministry of health is obligatory at the time of initiating antituberculosis treatment and this is ensured through restricting the dispensing of anti-tuberculosis drugs to the pharmacy of main governmental hospital where a special registration number is needed to initiate therapy. Collected data are tabulated and summarized in the public health directorate, and published in the annual statistical health report on the ministry of health online web page.

In this study, Authors took the initiative to review TB surveillance data from the annual health statistics of MOH for the period (2007–2016). TB incidence was calculated based on population data obtained from the Bahrain Central Informatics Organization, General directorate of statistics [7].

### Results

The annual incidence of TB declined smoothly from 34/100,000 in 2007 to 11/100,000 population in 2016 (Figure 1).

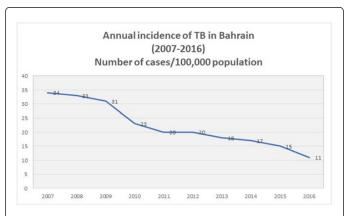


Figure 1: Annual incidence of TB in Bahrain.

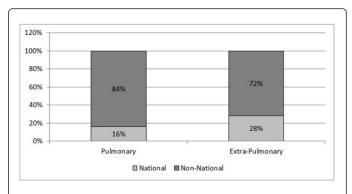
Total number of reported TB during the 10 years period of study was 2,440 cases, out of which 1,464 cases (60%) had pulmonary TB and (68%) were males (Table 1).

Variable	Number of patients (%)
Gender	
Male	1659(68%)
Female	780((32%)
Age groups	
0-4	24 (1%)
14-May	24 (1%)
15-24	268(11%)
25-34	1049(43%)
35-44	537(22%)
45-54	317(13%)

55-64	146(6%)
>65	73(3%)
Nationality	
Bahraini	440 (18%)
Non Bahraini	2000 (82%)

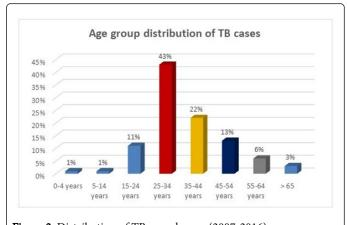
**Table 1**: Demographic data of TB cases.

Among all cases, the majorities (2000 cases, 82%) were Non-Bahrainis, among the pulmonary cases; there was more predominance of non-Bahrainis (84% Non-Bahrainis vs. 16% Bahrainis) as shown in (Figure 2).



**Figure 2:** Distribution of TB cases by Disease type and nationality (2007-2016).

Among all TB cases, the main age group affected was between 25-34 years old, as shown in Figure 3.



**Figure 3:** Distribution of TB cases by age (2007-2016).

## Miliary TB

During the study period, there were 23 reported cases of miliary TB, giving an average annual incidence of 0.16 per 100, 000 population, the trend of incidence was stable with minimal fluctuation over this 10 years (Figure 3), but all over the study period the incidence was all <0.5/100,000 population and they were all Non-Bahrinis.

There was no any reported case of miliary TB among pediatric age group younger than 5 years during the study period (Figure 4).

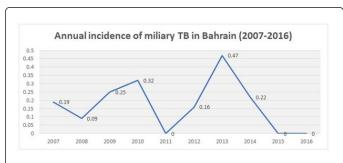


Figure 4: Annual incidence of miliary TB in Bahrain (2007-2016).

## Meningeal TB

There were total of 70 cases of meningeal TB during the study period, most cases are among males and Non-Bahrainis (74% and 79% respectively). Among pediatric age group younger than 5 years old, there was only 2 cases of meningeal TB reported in 2011and both were both Bahrainis (Figures 5 and 6).

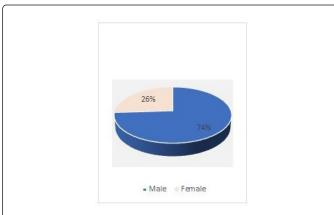
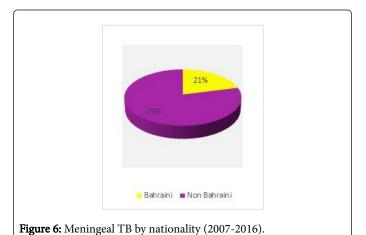


Figure 5: Meningeal TB by sex distribution (2007-2016).



### Discussion

Incidence of TB in Bahrain is going down over the last 10 years, similar to the worldwide epidemiology.

Male sex predominance in our study (68%) in similar to most previous international studies that showed male gender predominance in TB incidence which has been previously explained [15-19].

Our study confirmed the overt predominance of TB among Non-Bahrainis, the fact that has been previously illustrated in most epidemiological studies of TB in Bahrain [4-6].

Our Neighboring GCC (Gulf council countries) states; which share similar demographic data of high number of expatriate work force from high TB burden countries showed variable finding. In Qatar, Abu Khattab et al. [20] reported that 93% of TB patients were non-Qataris. However, Other GCC states reported different results; equivalent distribution between Nationals and Non-nationals was reported from most epidemiological studies conducted in Saudi Arabia [21-23].

On the contrary, UAE and Oman showed marked predominance of tuberculosis (76.7% and 79% respectively) among their nationals [24,25].

Our study showed preponderance (43%) of TB among young age group (25-34 years); similar result was obtained from Qatar which share the higher TB incidence among non-nationals [20]. Other studies from neighboring countries where these is equal distribution of TB between nationals and non-nationals like Saudi Arabia, TB incidence increased with age and was highest for those older than 65 years old [21-23].

As it's clear from this study that our TB epidemiology in Bahrain is driven mostly by migration of individuals from countries with a high burden of TB and by the reactivation of latent tuberculosis infection after migration, These factors result in a high incidence of tuberculosis in immigrants and make eradication of TB in Bahrain is very difficult considering the incremental prevalence of expatriate workers entering the kingdom [7].

## Conclusion

TB control program in Bahrain might need to consider adding PPD testing or IGRA, for all expatriate from high TB burden countries during pre-employment screening including non-domestic workers, then expatriate with positive PPD after rolling out active disease (by chest X-ray and sputum for microscopy and culture) should be treated with INH therapy and should have a strict follow up plan to ensure compliance during the treatment period.

Of course, periodic and vigilant surveillance of TB epidemiology is imperative for evaluation of TB control program in the kingdom.

In addition, continuation of other fundamental elements of TB control strategy such as passive case finding of active TB, tracing with treating and follow up of all contacts, selective BCG vaccination to high risk group (babies of parents coming originally from high TB burden countries) and ensuring the availability of all needed TB diagnostic investigation and treatment freely in governmental hospitals for Bahraini and Non-Bahraini patients.

Modification of current national guidance for immigrant screening might need to be supported by having local data about the prevalence of and risk factors for, latent tuberculosis infection in immigrants upon entry to the kingdom and correlation between cases with active TB and previous pre-employment screening finding.

We are looking forward for future research to determine the prevalence of latent TB infection in immigrants entering Bahrain and their risk factors with correlation to active TB cases, this is important to prioritize and define the target group for comprehensive preemployment screening that include PPD or IGRA to quantify the cost-effectiveness of such comprehensive screening at different thresholds.

#### References

- Gilbert RL, Antoine D, French CE, Abubakar I, Watson JM, et al. (2009)
   The impact of immigration on tuberculosis rates in the United Kingdom compared with other European countries. Int J Tuberc Lung Dis 13: 645-651.
- Maguire H, Dale JW, McHugh TD, Butcher PD, Gillespie SH, et al. (2002) Molecular epidemiology of tuberculosis in London 1995–7 showing low rate of active transmission. Thorax 57: 617-622.
- French CE, Antoine D, Gelb D, Jones JA, Gilbert RL, et al. (2007) Tuberculosis in non-UK-born persons, England and Wales, 2001–2003. Int J Tuberc Lung Dis 11: 577-584.
- Basem Abbas Al Ubaidi (2015) Tuberculosis Screening Among Expatriate in Bahrain. Int J Med Invest 4: 282-288.
- Jawad J, Al Sayyad AS, Nasser KS (2014) Epidemiology of tuberculosis in Bahrain: Analysis of surveillance data, 2000-2006. J Bahrain Med Soc 25: 19-23
- Alkhawaja SA, Al Safaar SH, Al Omran AA (2012) Tuberculosis: The effect of limited screening program on the epidemiology of TB. Bahrain Med Bull 34: 113-120.
- 7. http://www.cio.gov.bh/cio\_eng/default.aspx
- Bothamley GH, Ditiu L, Migliori GB, Lange C (2008) Active case finding of tuberculosis in Europe: A Tuberculosis Network European Trials Group (TBNET) survey. Eur Respir J 32: 1023-1030.
- Coker R, Bell A, Pitman R, Zellweger JP, Heldal E, et al. (2006) Tuberculosis screening in migrants in selected European countries shows wide disparities. Eur Respir J 27: 801–807.
- 10. Pareek M, Abubakar I, White PJ, Garnett GP, Lalvani A (2011) TB screening of migrants to low TB burden nations: Insights from evaluation of UK practice. Eur Respir J 37: 1175-1182.
- Bakir M, Dosanjh DPS, Deeks JJ, Soysal A, Millington KA, et al. (2009)
  Use of T cell-based diagnosis of tuberculosis infection to optimize
  interpretation of tuberculin skin testing for child tuberculosis contacts.
  Clin Infect Dis 48: 302-312.

- Pooran A, Booth H, Miller RF, Scott G, Badri M, et al. (2010) Different screening strategies (single or dual) for the diagnosis of suspected latent tuberculosis: a cost effectiveness analysis. BMC Pulm Med 10: 7.
- Pareek M, Watson JP, Ormerod LP, Kon OM, Woltmann G, et al. (2011) Screening of immigrants in the UK for imported latent tuberculosis: a multicentre cohort study and cost-effectiveness analysis. Lancet Infect Dis 11: 435-44.
- 14. Moore-Gillon J, Davies PD, Ormerod LP (2010) Rethinking TB screening: Politics, practicalities and the press. Thorax 65: 663-665.
- Hudelson P (1993) Gender differentials in tuberculosis: the role of socioeconomic and cultural factors. Tuberc Lung Dis 77: 391-400.
- Borgdorff MW, Nagelkerke NJD, Dye C, Nunn P (2000) Gender and tuberculosis: A comparison of prevalence surveys with notification data to explore sex differences in case detection. Int J Tuber Lung Dis 4: 123-132.
- Den Boon S, van Lill SWP, Borgdorff MW, Verver S, Bateman ED, et al. (2005) Association between smoking and tuberculosis infection: a population survey in a high tuberculosis incidence area. Thorax 60: 555-557.
- Maurya V, Vijayan VK, Shah A (2002) Smoking and tuberculosis: an association overlooked. Int J Tuberc Lung Dis 6: 942-951.
- Anderson RH, Sy FS, Thompson S, Addy C (1997) Cigarette smoking and tuberculin skin test conversion among incarcerated adults. Am J Prev Med 13: 175-181.
- Khattab MA, Khan FY, Maslamani MA, Al-Khal AL, Gendy AE, et al. (2015) Pulmonary and extra pulmonary tuberculosis in Qatar: A first retrospective population-based study. Adv Infect Dis 5: 148-153.
- Al-Orainey I, Alhedaithy MA, Alanazi AR, Barry MA, Almajid FM (2013) Tuberculosis incidence trends in Saudi Arabia over 20 years: 1991-2010. Ann Thorac Med 8: 148-152.
- Abouzeid MS, Zumla AI, Felemban S, Alotaibi B, O'Grady J, et al. (2012)
   Tuberculosis trends in Saudis and non-Saudis in the Kingdom of Saudi
   Arabia-a 10 year retrospective study (2000-2009). PloS ONE 7: e39478.
- Gleason JA, McNabb SJ, Abduljadayel N, Abouzeid MS, Memish ZA (2012) Tuberculosis trends in the Kingdom of Saudi Arabia, 2005 to 2009. Ann Epidemiol 22: 264-269.
- Alfaresi MS, Mohammed Hag-Ali (2010) Susceptibility pattern and epidemiology of mycobacterium tuberculosis in United Emirati Hospital. Open Microbiol J 4: 1-4.
- Al-Maniri A, Al-Rawas O, Al-Tuhami H, Eriksson B, Diwan VK (2007)
   Towards the elimination of tuberculosis in a developing country: 25 years of tuberculosis control in Oman. Int J Tuberc Lung Dis 11: 175-180.