

# Regenerative Medicine: Unraveling the Potential for Tissue Regeneration

# Chih Wang\*

Faculty of Pharmacy, Shanghai Jiao Tong University, China

## Abstract

Regenerative medicine represents a revolutionary approach to healthcare, offering the promise of restoring tissue function through the body's own regenerative mechanisms. This paper explores the interdisciplinary field of regenerative medicine, focusing on its potential for tissue regeneration. Stem cell biology, tissue engineering, and molecular medicine converge to drive advances in regenerative therapies, with a particular emphasis on repairing, replacing, or regenerating damaged cells, tissues, or organs. Key topics addressed include the versatility of stem cells, tissue engineering strategies, and clinical applications across various therapeutic areas. Despite the immense promise of regenerative medicine, significant challenges such as immune rejection, scalability, and ethical considerations must be addressed to facilitate widespread clinical translation. By overcoming these obstacles, regenerative medicine holds the potential to revolutionize healthcare, offering personalized treatments for a wide range of conditions and ushering in a new era of regenerative healthcare.

**Keywords:** Regenerative medicine; Tissue regeneration; Stem cells; Tissue engineering; Clinical applications; Therapeutic approaches; Stem cell biology; Biomaterials; Clinical trials; Translational research.

## Introduction

Regenerative medicine stands at the forefront of medical innovation, offering a promising avenue for addressing a myriad of health challenges by harnessing the body's own regenerative capabilities. This interdisciplinary field encompasses a spectrum of approaches aimed at repairing, replacing, or regenerating damaged cells, tissues, or organs to restore normal function. With a foundation rooted in developmental biology, stem cell biology, tissue engineering, and molecular biology, regenerative medicine holds the potential to revolutionize healthcare by providing personalized treatments for a wide range of conditions, including degenerative diseases, traumatic injuries, and congenital defects [1].

At the heart of regenerative medicine lies the remarkable versatility of stem cells, which possess the unique ability to differentiate into various cell types. Embryonic stem cells, derived from early-stage embryos, have garnered significant attention due to their pluripotent nature, capable of giving rise to virtually any cell type in the body. However, ethical concerns and practical limitations have spurred intensive research into alternative sources of stem cells, including induced pluripotent stem cells (iPSCs) generated by reprogramming adult somatic cells. iPSCs offer the advantage of patient-specificity and circumvent ethical dilemmas associated with embryonic stem cells, making them a promising candidate for personalized regenerative therapies [2].

Tissue engineering represents another cornerstone of regenerative medicine, focusing on the design and fabrication of biomimetic scaffolds that mimic the native extracellular matrix to support cell growth, differentiation, and tissue formation. These scaffolds serve as templates for tissue regeneration, providing structural support and biochemical cues to guide cell behavior. Advanced techniques such as 3D bioprinting enable the precise deposition of cells, biomaterials, and growth factors to create complex, functional tissues with tailored architectures. By combining biocompatible materials with patientderived cells, tissue engineers aim to develop off-the-shelf solutions for organ replacement and tissue repair, overcoming the limitations of traditional transplantation approaches [3].

The clinical applications of regenerative medicine span a wide range

of therapeutic areas, offering new hope for patients with debilitating conditions. In orthopedics, mesenchymal stem cell (MSC)-based therapies show promise for promoting the repair of damaged cartilage, bone, and tendon tissues, offering a potential alternative to invasive surgeries such as joint replacements. In cardiology, stem cell-derived cardiomyocytes hold the potential to regenerate damaged heart muscle following myocardial infarction, potentially preventing heart failure and improving patient outcomes. Moreover, regenerative approaches are being explored in neurology for the treatment of neurodegenerative diseases like Parkinson's and Alzheimer's, aiming to replace lost neurons and restore neurological function [4].

Despite the immense potential of regenerative medicine, several challenges must be overcome to translate experimental findings into clinical practice. One major hurdle is the complex interplay between transplanted cells, host tissues, and the immune system, which can trigger adverse reactions such as graft rejection or tumorigenesis. Strategies to enhance the survival, engraftment, and integration of transplanted cells are thus crucial for ensuring the long-term success of regenerative therapies. Additionally, scalability and cost-effectiveness remain significant barriers to widespread adoption, necessitating the development of scalable manufacturing processes and regulatory frameworks to streamline the clinical translation of regenerative products.

Ethical considerations also loom large in the field of regenerative medicine, particularly regarding the use of human embryonic stem cells and gene editing technologies. Debates surrounding the ethical implications of manipulating human embryos and altering the germline underscore the need for robust ethical guidelines and public engagement to ensure responsible and equitable advancements

\*Corresponding author: Chih Wang, Faculty of Pharmacy, Shanghai Jiao Tong University, China, E-mail: 11544326@163.com

Received: 01-Mar-2024, Manuscript No: cmb-24-127399; Editor assigned: 04-Mar-2024, PreQC No: cmb-24-127399(PQ); Reviewed: 18-Mar-2024, QC No: cmb-24-127399; Revised: 20-Mar-2024, Manuscript No: cmb-24-127399(R); Published: 27-Mar-2024, DOI: 10.4172/1165-158X.1000313

Citation: Wang C (2024) Regenerative Medicine: Unraveling the Potential for Tissue Regeneration. Cell Mol Biol, 70: 313.

**Copyright:** © 2024 Wang C. This is an open-access article distributed under the terms of the Creative Commons Attribution License, which permits unrestricted use, distribution, and reproduction in any medium, provided the original author and source are credited.

in regenerative medicine. Furthermore, disparities in access to cutting-edge therapies raise concerns about equity and social justice, highlighting the importance of addressing healthcare disparities and promoting inclusivity in research and healthcare delivery [5].

# **Materials and Methods**

To elucidate the potential of regenerative medicine for tissue regeneration, a comprehensive review of the literature was conducted using electronic databases such as PubMed, Google Scholar, and Web of Science. The search strategy encompassed keywords related to regenerative medicine, tissue regeneration, stem cell biology, tissue engineering, and clinical applications. Peer-reviewed research articles, review papers, and clinical studies published within the past decade were included in the analysis to provide a comprehensive overview of the field. The retrieved articles were screened based on relevance to the topic of interest, with a focus on studies investigating stem cell-based therapies, tissue engineering approaches, and clinical applications of regenerative medicine across various therapeutic areas. Key findings and insights from selected articles were synthesized and organized thematically to provide a coherent narrative of the current state-of-theart in tissue regeneration [6].

In addition to literature review, relevant data were extracted from selected studies to illustrate key concepts and findings. Figures and tables were created to visually represent important aspects of regenerative medicine, including stem cell sources, tissue engineering strategies, and clinical outcomes. Figure 1 depicts the versatility of stem cells in tissue regeneration, highlighting the differentiation potential of embryonic stem cells and induced pluripotent stem cells into various cell lineages. Provides an overview of clinical applications of regenerative medicine, categorizing therapeutic approaches by therapeutic area and highlighting key milestones and challenges in each field. Furthermore, to contextualize the discussion within the broader landscape of regenerative medicine research, a timeline of significant milestones and breakthroughs was constructed. This timeline, chronicles key discoveries and advancements in stem cell biology, tissue engineering, and clinical translation, spanning from the seminal work of pioneers such as James Thomson and Shinya Yamanaka to recent clinical trials and regulatory approvals of regenerative therapies (Figure 1) [7].

Overall, the materials and methods employed in this review encompassed a systematic literature review, data synthesis, and visual representation of key findings to provide a comprehensive overview of the potential of regenerative medicine for tissue regeneration. Through the integration of text, figures, and tables, this review aims to elucidate the current landscape of regenerative medicine research and highlight opportunities and challenges in harnessing the body's innate regenerative capacity for therapeutic benefit. The literature search was conducted using a combination of search terms, including "regenerative medicine," "tissue regeneration," "stem cells," "tissue engineering," "clinical applications," and relevant synonyms. The search was limited to articles published in English language and included studies involving both preclinical and clinical research (Figure 2) [8].

Following the initial screening of search results based on title and abstract relevance, full-text articles were retrieved and further assessed for eligibility based on inclusion and exclusion criteria. Inclusion criteria encompassed studies exploring the mechanisms of tissue regeneration, novel regenerative therapies, and clinical trials evaluating the safety and efficacy of regenerative interventions. Exclusion criteria included studies focusing on unrelated topics, case reports, and non-peerreviewed literature. Data extraction from selected studies involved the identification of key findings, methodologies, and outcomes relevant to the objectives of the review. Information on stem cell sources, culture conditions, biomaterials, and experimental or clinical outcomes was extracted and synthesized to provide a comprehensive overview of regenerative strategies and their applications in tissue repair and regeneration (Figure 3) [9].

The creation of figures and tables involved the use of graphic design software such as Adobe Illustrator and Microsoft Excel. Figures were designed to visually represent complex concepts, such as stem cell differentiation pathways and clinical applications of regenerative medicine, in a clear and concise manner. Tables were formatted to organize data on therapeutic approaches, clinical outcomes, and key milestones, facilitating comparison and analysis of relevant information. Overall, the methodology employed in this review aimed to ensure rigor and transparency in the synthesis and presentation of evidence related to the potential of regenerative medicine for tissue regeneration. By systematically reviewing the literature, synthesizing

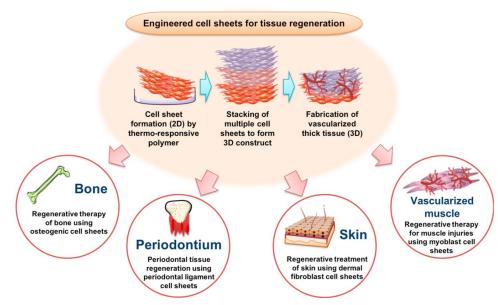


Figure 1: Cell sheet constructs for tissue regeneration.

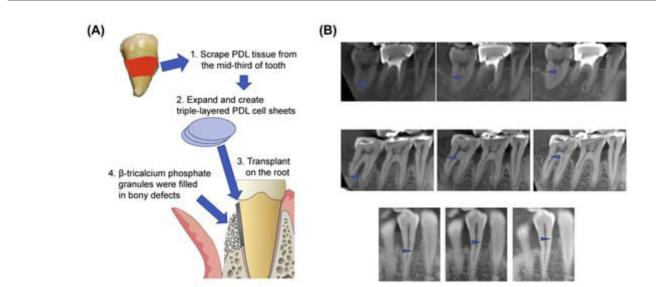


Figure 2: (A) Implantation of multi-layered patient-derived PDL cell sheets induced by PNIPAAm immobilized TCPS. B) Regeneration of periodontal tissues with increased bone height in representative cases. Arrowheads: the most apical part of bone defects.

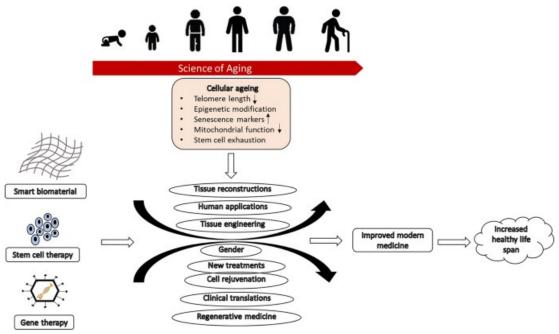


Figure 3: Advancing Regenerative Medicine through the Development of Scaffold.

key findings, and providing visual aids for clarity, this review contributes to our understanding of the current landscape and future directions of regenerative medicine research and clinical practice [10].

In the context of regenerative medicine and tissue regeneration, one theoretical framework that underpins much of the research and development is the concept of developmental biology. Developmental biology explores the processes by which multicellular organisms grow, differentiate, and undergo morphogenesis to form complex tissues and organs from a single fertilized egg. This field provides invaluable insights into the molecular mechanisms governing cell fate determination, tissue patterning, and organogenesis, which are essential for understanding how tissues can be regenerated or repaired in the adult organism [11].

# Discussion

As the field of regenerative medicine continues to advance, interdisciplinary collaboration and innovative research efforts are paramount to overcoming existing challenges and realizing the full potential of tissue regeneration. Cutting-edge technologies such as CRISPR-Cas9 gene editing hold promise for precise manipulation of stem cells and therapeutic targets, paving the way for customized regenerative therapies tailored to individual patients. Moreover, the integration of artificial intelligence and computational modeling enhances our understanding of complex biological processes, accelerating the design and optimization of regenerative strategies [12].

In addition to technological advancements, regulatory agencies

Page 3 of 4

play a critical role in guiding the development and translation of regenerative therapies from bench to bedside. Robust regulatory frameworks ensure the safety, efficacy, and ethical integrity of regenerative products, balancing the need for innovation with the imperative to protect patient welfare. Close collaboration between researchers, clinicians, regulators, and industry stakeholders is essential to navigate the regulatory landscape and facilitate the timely approval and adoption of regenerative treatments [13].

Beyond the realm of conventional medicine, regenerative approaches also hold promise for addressing pressing global health challenges, such as organ shortage and infectious diseases. Organoids – miniature organ-like structures derived from stem cells – offer a platform for disease modeling, drug screening, and personalized medicine, revolutionizing our approach to understanding and treating complex diseases. Furthermore, regenerative strategies hold potential for combating infectious diseases, with researchers exploring the use of engineered immune cells and antiviral therapies to bolster host defenses and eradicate pathogens [14].

Looking ahead, the future of regenerative medicine is brimming with possibilities, fueled by ongoing scientific discoveries and technological innovations. From the development of bioengineered organs for transplantation to the regeneration of spinal cord injuries and the reversal of aging-related degeneration, the potential applications of regenerative medicine are limitless. By harnessing the power of nature's regenerative mechanisms and pushing the boundaries of medical science, regenerative medicine offers a beacon of hope for patients and clinicians alike, ushering in a new era of healthcare characterized by restoration, rejuvenation, and resilience. As we stand on the cusp of a regenerative revolution, the journey towards unlocking the full potential of tissue regeneration is just beginning, with each breakthrough bringing us closer to a future where the limitations of disease and injury are overcome, and health and vitality are restored to all [15].

# Conclusion

In conclusion, regenerative medicine holds immense promise for revolutionizing healthcare by harnessing the body's innate regenerative capacity to treat a diverse array of diseases and injuries. Through the convergence of stem cell biology, tissue engineering, and molecular medicine, researchers are pushing the boundaries of medical science to develop innovative therapies that restore function and improve quality of life for patients worldwide. As the field continues to advance, addressing scientific, ethical, and logistical challenges will be essential for realizing the full potential of regenerative medicine and ushering in a new era of regenerative healthcare.

#### Acknowledgement

None

#### **Conflict of Interest**

None

## References

- 1. Rebecca L, Kimberly D, Ahmedin J (2020) Cancer statistics. CA Cancer J Clin. 70: 7-30.
- Eric J, Chery LW, Kimryn R (2021) clear cell renal cell carcinoma ontogen and mechanisms of lethality. Nat Rev Nephrol. 17: 245-261.
- Ahrens M, Hartmann A, Bergmann L (2020) what is new in the diagnosis and therapy of renal cell carcinoma? Dtsch Med Wochenschr. 145: 734-739.
- Zhou X, Hou W, Gao L, Shui L, Yi C, Zhu H (2020) Synergies of Antiangiogenic Therapy and Immune Checkpoint Blockade in Renal Cell Carcinoma: From Theoretical Background to Clinical Reality. Front Oncol. 10: 13-21.
- 5. Jens B, Viktoria S, Arnulf S, Bernhard B (2018) Immunotherapy for kidney cancer: status quo and the future. Curr Opin Urol. 28: 8-14.
- Rosa G, Charles-HL, Gorka L, Javier-CA, Rafael P, et al. (2018) High levels of intratumor heterogeneity characterize the expression of epithelialmesenchymal transition markers in high-grade clear cell renal cell carcinoma. Ann Diagn Pathol 34: 27-30.
- Christopher JR, W Marston L (2018) Multi-regional Sequencing Elucidates the Evolution of Clear Cell Renal Cell Carcinoma. Cell 173: 540-542.
- Ricketts CJ, Linehan WM (2018) The origin, evolution and route to metastasis of clear cell RCC. Nat Rev Nephrol. 14: 538-540.
- Aly-Khan AL, Bradley-AM, Laurence A, Toni-KC, Robert M, et al. (2019) Systemic Treatment of Metastatic Clear Cell Renal Cell Carcinoma in 2018: Current Paradigms, Use of Immun otherapy and Future Directions. Eur Urol. 75: 100-110.
- Zoé G, Marie A, Yann V, Stéphane O, Dominique H, et al (2022) Renal Carcinoma and Angiogenesis: Therapeutic Target and Biomarkers of Response in Current Therapies. Cancers (Basel) 14: 61-67.
- 11. Takemura K, Yuasa T, Fujiwara R, Masaya I, Hiroaki S, et al. (2020) Prognostic Significance of the Controlling Nutritional Status (CONUT) Score in Patients with Advanced Renal Cell Carcinoma Treated with Nivolumab after Failure of Prior Tyrosine Kinase Inhibitors. J Urology, 204: 1166-1172.
- 12. Robert-JM, Thomas P, Michael-BA, Bernard E, David-FM, et al. (2022) Final Overall Survival and Molecular Analysis in IMmotion151, a Phase 3 Trial Comparing Atezolizumab Plus Bevacizumab vs Sunitinib in Patients With Previously Untreated Metastatic Renal Cell Carcinoma. JAMA Oncol 8: 275-280.
- Bosma NA, Warkentin MT, Gan CL, Karim S, Heng DYC, et al. (2022) Efficacy and Safety of First-line Systemic Therapy for Metastatic Renal Cell Carcinoma: A Systematic Review and Network Meta-analysis. Eur Urol Open Sci. 37: 14-26.
- Quhal F, Mori K, Bruchbacher A, Resch I, Mostafaei H, et al. (2021) First-line Immunotherapy-based Combinations for Metastatic Renal Cell Carcinoma: A Systematic Review and Network Meta-analysis. Eur Urol Oncol. 4: 755-765.
- Lombardi P, Filetti M, Falcone R, Di Bidino R, lacovelli R, et al. (2022) New firstline immunotherapy-based combinations for metastatic renal cell carcinoma: A systematic review and network meta-analysis. Cancer Treat Rev. 106: 102-377.