

Open Access

A Review on Corrosion Resistant of Cu-Al Joints

Winmin Long*

State Key Laboratory of Novel Brazing Materials and Technology, Zhengzhou Institute of Machinery, Zhengzhou, P. R. China

Abstract

This paper discussed the research profile on corrosion resistance of Cu-Al joints. The review indicated that it was difficult to avoid the corrosion formation in the Cu-Al joint due to the heterogeneous chemical composition and structure. Factors influencing the corrosion resistance of Cu-Al joints could be divided into three categories, the first one is the effect of alloy itself (such as alloy composition, mixed impurities, alloy structure, heat treatment, metal surface condition, stress and strain), the second one is the effect of the surrounding environment (such as corrosion medium, temperature and stress) and the last one is the effect of equipment design and process and anti-corrosion measures (such as spray coating). Hence excellent joints with high-corrosion resistance could be ensured if researchers could take a good use of these factors. Finally, suggestions about the further research orientation on Cu-Al corrosion protection were given.

Keywords: Cu-Al joints; Corrosion resistance; Electronic industries

Introduction

Substitution of aluminum for copper is increasingly used in marine, automotive and electric and electronic industries since their excellent advantages of light weight and low production cost. Hence copper-aluminum connectors were largely introduced in the process of industrial production [1,2]. It is difficult to made a stable and reliable copper-aluminum joint due to these difference between Cu and Al such as large melting point difference, thermal expansion coefficient, electrode potential and mass formation of brittle intermetallic compounds. Besides, the intermetallic compounds formed in the joint are very different with both Cu and Al in these aspects. To solve these joining problems, many joining technologies were employed [3]. Flash welding was firstly utilized to join copper to aluminum, [4] and then other welding technologies were employed, such as diffusion welding, friction welding, friction stir welding, laser beam welding and ultrasonic welding [5-8]. However the problem of Cu-Al joints corrosion is still existing and it deteriorate the properties of Cu-Al joints, which severely shorten the service life of components.

In this paper, some preeminent research on Cu-Al joints corrosion was reviewed. The corrosion forms and mechanism were discussed. Factors influencing the corrosion process were summarized. The efficient methods used to modified the corrosion resistance of the Cu-Al joint were listed.

Corrosion forms in Cu-Al joints

The common corrosion forms occurring in the metallic materials include pitting corrosion, intergranular corrosion, stress corrosion, corrosion fatigue and high temperature corrosion as shown in Figure 1 [9-11]. The chemical composition and structure in metallic materials were not homogeneous, which were responsible for the corrosion potential difference between different phase. The pitting corrosion occurred in the metallic materials when it was immersed in a electrolyte solution [11]. For example, Xue-hui Wang et al investigated the pitting corrosion behavior of 7A60 aluminum alloy in 3.5% NaCl solution. Results showed that pitting corrosion always initiated in the electrochemical active MgZn, region, and followed by Al₂MgCu and Mg₂Si [12]. In the process of welding, the introduction of lots of heat input into metallic materials destroyed the chemical and electrochemical balance between grains and grain boundary and increased the tendency of intergranular corrosion [12]. For the stress corrosion, there was still no uniform explanation. But the formation of stress corrosion must meet this two requirements, namely corrosion attack and the existence of stress [13]. Corrosion fatigue and fatigue are different. Corrosion fatigue did not have corrosion fatigue limit compared with fatigue [14]. Metal oxidation is the main corrosion mechanism of high temperature corrosion. High temperature provides enough energy to make metal oxidized, which cannot happen at room temperature [15]. As mentioned above, electrochemical corrosion is the primary problem for Cu-Al joints corrosion. Hence it is important to study electrochemical corrosion mechanism to ensure the enough service life of Cu-Al joints.




Figure 1: Common corrosion forms. (a) pitting corrosion, (b) intergranular corrosion, (c) stress corrosion.

*Corresponding author: Winmin Long, State Key Laboratory of Novel Brazing Materials and Technology, Zhengzhou Institute of Machinery, Zhengzhou, P. R. China, Tel: 037167710950; E-mail: longwm@zrime.com.cn

Received December 12, 2017; Accepted December 29, 2017; Published January 05, 2018

Citation: Long W (2018) A Review on Corrosion Resistant of Cu-Al Joints. Ind Eng Manage 7: 247. doi:10.4172/2169-0316.1000247

Copyright: © 2018 Long W. This is an open-access article distributed under the terms of the Creative Commons Attribution License, which permits unrestricted use, distribution, and reproduction in any medium, provided the original author and source are credited.

Corrosion Mechanism in Cu-Al joints

As mentioned above, the main cause of electrochemical corrosion is the heterogeneous chemical composition and microstructure in the Cu-Al joint, which in turn constitute the cathode and anode of electrochemical corrosion. From the Cu-Al phase diagram, IMCs CuAl₂, CuAl, Cu₂Al₂, Cu₄Al₂ and Cu₂Al₄ are likely to be formed in the Cu-Al joint [2]. Lim et al. investigated the corrosion behavior of CuAl, CuAl, Cu_aAl₄, Cu and Al in an acidic chlorine solution, and results indicated that $\mathrm{Cu}_{\scriptscriptstyle Q}\mathrm{Al}_{\scriptscriptstyle 4}$ was most susceptive to corrosion compared with CuAl and CuAl₂. Besides, the impedance of these phases followed the descending order of Al CuAl, CuAl, CuAl, and Cu. And the corrosion current of these phases followed the order $Cu < Cu_{a}Al_{a} < CuAl_{2} < CuAl$ < Al. It meant that Cu had the lowest electrode potential and excellent corrosion resistance. Al was contrary, which was in agreement with Moghaddam et al. results [16,17]. Shi et al. found that Al always be an anode and involved the Al dissolution, conforming the eqn. (1), and the other phases played a role of the cathode, which conforming the eqn. (2) [18]

Al-3e=Al3+(1)

$$O2+2H2O+4e=4OH-$$
 (2)

For the Cu-Al IMCs corrosion resistance, Adeline Lim et al thought that the number of Al atoms in the empirical formula was the main reason. Hence Cu_9Al_4 had the highest corrosion susceptibility, followed by CuAl and CuAl₂.

For the stress corrosion mechanism, there were several main views. We only introduced of one of them in detail, that was the theory of film rupture, suggested by Logan. The crack initiation occurred when the surface layer of Cu-Al joints was damaged by electrochemical effect or mechanical effect. Because the surface damage could generate electrochemical corrosion, which led to localized anodic dissolution. And then the crack propagated along the grain boundary. The stress resulted from dislocation pile-up generated on the grain boundary resulted in the dissolution of passivation layer, which in turn promoted the formation of the stress through the generation, propagation, and movement of dislocation. The film rupture theory suggested a repeating, cycling process of film rupture, underlying alloy dissolution and passivation [19]. Besides, Edeleanu and Forty raised the theory of fracture-induced cleavage [20], Jones suggested the theory of localized surface plasticity, Galvele et al. suggested the theory of Atomic surface mobility [21].

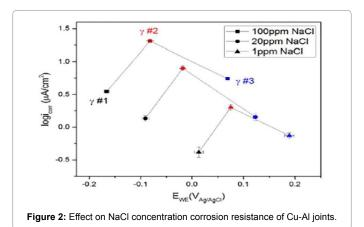
From this section, Cu-Al IMCs promoted the corrosion process of joints due to the heterogeneous chemical composition and microstructure. Stress corrosion cracks formed when the stress and corrosion attack was interacting.

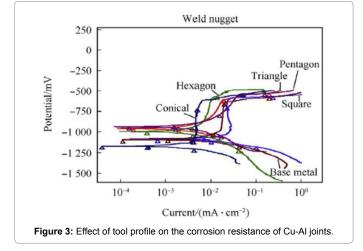
Factors Influencing Corrosion Process

Numerous research on Cu-Al joints corrosion had been done to investigate the factors impacting corrosion. The investigation results showed that these factors could be divided into three categories. The first one was the effect of alloy itself, such as alloy composition, mixed impurities, alloy structure, heat treatment, metal surface condition, stress and strain. For instance, Ye et al. examined the corrosion behavior of Cu-Al joints brazed with Zn-Al-Si and Zn-Al filler metals respectively. The results they obtained indicated that the shear strength of the joints brazed with Zn-Al-Si filler metal maintained 34 MPa after salt spray for 42 days, but that brazed with Zn-22Al fractured after 15 days. Besides, Si element addition could inhibit the propagation of corrosion cracks because the formation of the Al-Si eutectic made the diffusion layer thinner and refined the microstructure in the joint [9]. Both Wu et al. and Lim et al. studied the effect of Pd element on the corrosion behavior of Cu-Al joints [17,22]. Wu et al. research implied that Pd element addition could enhance the corrosion resistance of Cu-Pd phase in the Cu-Al joint when NaCl concentration was given [22]. And corrosion resistance was increased with the increasing Pd content because the enrichment of Pd element on the corrosion surface restrained the anode dissolution. For Pd-bearing Cu9Al4 IMC in the Cu-Al joint, Pd addition reduced the extent of Al passivation, which in turn increased corrosion current density. Hence the corrosion resistance could be slightly improved. Osorio et al. investigated the effect of tool profile on the corrosion behavior of Cu-Al joints and results showed that grain coarsening was beneficial to improvement of corrosion resistance due to the reduction of the galvanic coupling [23]. Osorio et al. researched the effect of Cu-based IMC on the corrosion behavior of Cu-Al alloy [23]. They found that the corrosion resistance of Cu-Al joints was improved when anode/cathode area ratio transformed from 9:1 to 3:1. Because a proper ratio could enhance the enveloping effect, which in turn modified the corrosion resistance of Cu-Al joints. Besides, they thought that enveloping effect was the main reason of the improvement of corrosion resistance from grain coarsening. Another research from Rao et al. indicated that heat input could promote the dissolution of strengthening precipitates and thereby improve the corrosion resistance of Cu-Al joints [24]. Rao et al. found that heat input could enhance the corrosion resistance of Cu-Al joints due to the improvement of the homogeneity of chemical composition and structure [14]

The second one was the effect of environment, such as corrosion medium, temperature and stress. Rao et al. study showed that the value of NaCl concentration had an obvious effect on the corrosion resistance of Cu-Al joints. The higher the NaCl concentration was, the lower corrosion resistance become as shown in Figure 2 [22]. Warner et al. examined the effect of the addition of molybdate into NaCl and HCl solution on corrosion fatigue cracks. Results indicated that molybdate addition could availably restrain the expansion of corrosion fatigue cracks since molybdate can stabilize the passive film at the crack tip, which in turn reduced H generation and absorption [25].

The last one was the effect of equipment design and process and anti-corrosion measures. For instance, Rao et al. examined the effect of tool profile on the corrosion behavior of Cu-Al welded nugget joined by using friction stir welding. They found that the pitting corrosion





potential value of stir area processed changed with using different tools as shown in Figure 3 and Table 1 [24]

Tools	Conical	Triangle	Square	Pentagon	Hexagon	Base
Epit	-528	-576	-565	-551	-534	-642

Table 1: Values of Pitting corrosion potential with different tool profiles.

This section showed that factors impacting the corrosion resistance could be divided into three categories, that is the alloy itself (such as alloy composition, mixed impurities, alloy structure, heat treatment, metal surface condition, stress and strain), the environment (such as corrosion medium, temperature, stress and equipment design) and the process and anti-corrosion measures.

Methods Improving the Corrosion Resistance of Cu-Al Joints

After discussed the corrosion mechanism and the factors impacting the corrosion resistance of Cu-Al joints, in this section, we discuss how to make a good use of these factors to protect Cu-Al joints from corrosion. As abovementioned, the formation of corrosion attack was mainly resulted from heterogeneous chemical composition and microstructure of Cu-Al joints, resulting in electrochemical corrosion. Hence methods decreasing heterogeneity could enhance corrosion resistance, such as the addition of the third element or compound, heat treatment, mechanical processing and weld tools design. For instance, Rao et al. successfully enhanced the corrosion resistance of Cu-Al joints by using friction stir processing, which could carry out heat treatment and change grain size. Their study aimed at a kind of condition, where friction stir welding was not suitable such as thick plate welding and inaccessible locations. In such cases, it may be available for friction stir processing the fusion welds by using portable equipment. Besides it could enhance the fatigue property and refine the microstructure of Cu-Al joints [14]. Wang et al. successfully decreased the corrosion cracks of aluminum joints by using laser shock penning (LSP). LSP changed the residual stress, refined the microstructure and enhanced the toughness and tensile properties, which in turn decrease the susceptibility of Cu-Al joints to stress corrosion cracks [13].

Conclusion

In this review, we summarized the main recent research on the corrosion resistance of Cu-Al joints, which included these aspects as followed: Researchers studied the corrosion behavior of Cu-Al joints through simulating a variety of practical corrosion environments, and then observed the evolution of the structural morphology and tested the performance changes. The relationship between the evolution of the structural morphology in the Cu-Al joint, the corrosion environment and corrosion mechanism was established. Factors impacting corrosion were explored. However, in these experiments, corrosion process was accelerated in the laboratory, which is not in agreement with the complex practical corrosion situation. In addition, most of research aimed at understanding the corrosion performance of Cu-Al joints welded by using friction stir welding, ignoring other welding methods especially the brazing and laser welding, which have been used widely in Cu-Al joining. In order to obtain a good welded joint, all kind of actual corrosion parameters should be collected as much as possible to establish a Cu-Al corrosion database, and software simulation based on the actual corrosion parameters should be carried out for the purpose of saving materials and time.

Funding Statement

This work was founded by the International Cooperation Program of China (Grant numbers: 2015DFA50470) and the State Key Laboratory of Advanced Brazing Metals and Technology.

References

- Ji F, Xue SB, Lou JY, Lou YB, Wang SQ (2012) Microstructure and properties of Cu/AI joints brazed with Zn–AI filler metals. Journal Transactions of Nonferrous Metals Society of China 22: 281-287.
- Feng F, Songbai X, Wei D (2012) Reliability studies of Cu/Al joints brazed with Zn-Al-Ce filler metals, Journal Materials & Design 42: 156-163.
- Xia C, Li Y, Puchkov UA, Gerasimov SA, Wang J (2008) Microstructure and phase constitution near the interface of Cu/Al vacuum brazing using Al Si filler metal. Journal Vacuum 82: 799-804.
- Wang XG, Li XG, Yan FJ, Wang CG (2016) Effect of heat treatment on the interfacial microstructure and properties of Cu-Al joints. Journal Welding in the World 61: 187-196.1.
- Wang XG, Yan FJ, Li XG, Wang CG (2016) Induction diffusion brazing of copper to aluminium. Journal Science and Technology of Welding and Joining 22: 170-175.
- Lee WB, Bang KS, Jung SB (2005) Effects of intermetallic compound on the electrical and mechanical properties of friction welded Cu/Al bimetallic joints during annealing. Journal of Alloys and Compounds 390: 212-219.
- Bisadi H, Tavakoli A, Sangsaraki MT, Sangsaraki KT (2013) The influences of rotational and welding speeds on microstructures and mechanical properties of friction stir welded Al5083 and commercially pure copper sheets lap joints. Journal Materials & Design 43: 80-88.
- Watanabe T, Yanagisawa A, Konuma S, Yoneda A, Ohashi O (2010) Ultrasonic welding of Al-Cu and Al-SUS304. Study of ultrasonic welding of dissimilar metals (1st Report). Journal Welding International 13: 875-886.
- Ye Z, Yang H, Huang J, Yang J, Chen S (2017) A novel Zn-Al-Si corrosion resistant filler metal for Cu/Al brazing. Journal Materials Letters 206: 201-204.
- Guérin M, Andrieu E, Odemer G, Alexis J, Blanc C (2014) Effect of varying conditions of exposure to an aggressive medium on the corrosion behavior of the 2050 Al-Cu-Li alloy. Journal Corrosion Science 85: 455-470.
- Rao CV, Reddy GM, Rao KS (2015) Microstructure and pitting corrosion resistance of AA2219 Al–Cu alloy friction stir welds - Effect of tool profile. Journal Defence Technology 11: 123-131.
- Wang XH, Wang JH, Fu CW (2014) Characterization of pitting corrosion of 7A60 aluminum alloy by EN and EIS techniques. Journal Transactions of Nonferrous Metals Society of China 24: 3907-3916.
- Wang JT, Zhang YK, Chen JF, Zhou JY, Ge MZ, et al. (2015) Effects of laser shock peening on stress corrosion behavior of 7075 aluminum alloy laser welded joints. Journal Materials Science and Engineering 647: 7-14.
- 14. Rao KP, Ram GDJ, Stucker E (2010) Effect of friction stir processing on

corrosion resistance of aluminum-copper alloy gas tungsten arc welds. Journal Materials & Design 31: 1576-1580.

- Wang J, Wang J, Ming H, Zhang Z, Han EH (2017) Effect of Temperature on Corrosion Behavior of Alloy 690 in High Temperature Hydrogenated Water. Journal of Materials Science & Technology.
- Moghaddam MS, Parvizi R, Davoodi A, Sabzevar MH, Imani A (2014) Establishing a correlation between interfacial microstructures and corrosion initiation sites in Al/Cu joints by SEM–EDS and AFM-SKPFM. Journal Corrosion Science 79: 148-158.
- Lim ABY, Neo WJ, Yauw O, Chylak B, Gan CL, et al. (2016) Evaluation of the corrosion performance of Cu–Al intermetallic compounds and the effect of Pd addition. Journal Microelectronics Reliability 56: 155-161.
- Shi H, Han EH, Liu F, Wei T, Zhu Z et al. (2015) Study of corrosion inhibition of coupled Al2Cu–Al and Al3Fe-Al by cerium cinnamate using scanning vibrating electrode technique and scanning ion-selective electrode technique. Journal Corrosion Science 98: 150-162.
- Logan HL (1952) Film-Rupture Mechanism of Stress Corrosion. Journal of Research of the National Bureau of Standards 48: 7.

- Edeleanu C, Forty AJ (1960) Some observations on the stress-corrosion cracking of α-brass and similar alloys. Journal Philosophical Magazine 5: 1029-1040.
- 21. Popov BN (2015) Stress Corrosion Cracking, pp: 365-450.
- Wu Y, Subramanian KN, Barton SC, Lee A (2017) Electrochemical studies of Pd-doped Cu and Pd-doped Cu-Al intermetallics for understanding corrosion behavior in wire-bonding packages. Journal Microelectronics Reliability 78: 355-361.
- Osorio WR, Freire CM, Caram R, Garcia A (2012) The role of Cu-based intermetallics on the pitting corrosion behavior of Sn-Cu, Ti-Cu and Al–Cu alloys. Journal Electrochimica Acta 77: 189-197.
- Rao CV, Reddy GM, Rao KS (2015) Influence of tool pin profile on microstructure and corrosion behaviour of AA2219 Al–Cu alloy friction stir weld nuggets. Journal Defence Technology 11: 197-208.
- Warner JS, Gangloff RP (2012) Molybdate inhibition of corrosion fatigue crack propagation in precipitation hardened Al-Cu-Li. Journal Corrosion Science 62: 11-21.