

Research Article Open Access

# Quality of Life and Level of Anxiety in Patients after Gallbladder Surgery

Brigida Sedlak, Zbigniew Lorenc, Maciej Zaniewski, Wiktor Krawczyk, Eugeniusz Majewski, Marzena Kowalska, Urszula Skotnicka, Joanna Kitlas- Polasik and Mateusz Majewski

Clinical Department of General and Trauma Surgery, Medical University of Silesia, Poland

#### Abstract

**Introduction**: Cholelithiasis involves the presence of gallstones that form in the biliary tract, usually in the gallbladder. Symptomatic cholelithiasis is an indication for surgical treatment. Quality of life and patient satisfaction following surgery is an important aspect in predicting treatment outcomes.

**Aim**: Measurement of quality of life, including the level of anxiety state and dynamics of changes of individual components (physical, mental, social, and environmental) over time (from qualifying for operations and the postoperative period, up to 6 months after surgery) in patients undergoing open and laparoscopy cholecystectomy.

**Material and methods**: The study group consisted of 105 people at the Clinical Department of Surgery, County Hospital in Tychy. The patients were divided into two groups, laparoscopic surgery (n = 83) and classical (n = 22). Tests on selected patients have been carried out before the operation, 1 month after and 6 months after surgery with the "quality of life questionnaire WHOQOL BREF" and "Inventory status and the guild anxiety STAI X1". The results were compared using statistical methods.

**Results:** In the group treated by laparoscopy better quality of life and lower levels of anxiety were observed after 6 months of treatment. Before surgery and one month after the procedure, significantly lower values of physical and mental disciplines were reported in the group operated laparoscopically than in patients operated by the classical method.

**Conclusion**: In patients undergoing laparoscopic surgery higher quality of life and lower levels of anxiety in the 6 month follow-up were observed, compared to patients operated conventionally.

**Keywords:** Laparoscopy; Anxiety; Cholecystectomy; Gallbladder; Life quality

#### Introduction

Cholelithiasis involves the presence of gallstones, which are concretions of cholesterol, bilirubin, calcium salts, and other ingredients that form in the biliary tract, usually in the gallbladder [1]. Symptomatic cholelithiasis is an indication for surgical treatment. The presence of gallstones is not an indication for surgery. Almost half of the population over age 60 has gallstones, but only a small part suffers from pain related to the condition. Cholecystectomy for asymptomatic gallstones may be indicated in patients with diabetes mellitus, cardiac transplant recipients, oncologic patients and ones who require immunosuppressive and cytostatic therapy [1-3].

Cholecystitis may present differently in special populations, as follows: Elderly – may present with vague symptoms and without many key historical and physical findings (e.g., pain and fever), with localized tenderness the only presenting sign; may progress to complicated cholecystitis rapidly and without warning; Children – May present without many of the classic findings; those at higher risk for cholecystitis include those who have sickle cell disease, serious illness, a requirement for prolonged total parenteral nutrition (TPN), haemolytic conditions, or congenital and biliary anomalies.

## **Diagnosis**

Laboratory tests are not always reliable, but the following findings may be diagnostically useful: leukocytosis with a left shift may be observed, alanine aminotransferase (ALT) and aspartate aminotransferase (AST) levels may be elevated in cholecystitis or with common bile duct (CBD) obstruction, bilirubin and alkaline phosphatase assays may reveal evidence of CBD obstruction, amylase/lipase assays are used to assess for pancreatitis; amylase may also be mildly elevated in cholecystitis, alkaline phosphatase level may be elevated (25% of patients with

cholecystitis). All females of childbearing age should undergo pregnancy testing Diagnostic imaging modalities that may be considered include the following: Radiography, ultrasonography, computed tomography (CT), magnetic resonance imaging (MRI), hepatobiliary scintigraphy, Endoscopic retrograde cholangiopancreatography (ERCP).

When choosing a method of treatment, we pay attention to interfere with the function and efficiency of the organism as little as possible and where possible to restore the body to its original state of health. Quality of life and patient satisfaction following surgery is an important aspect in predicting treatment outcomes. Quality of life as a concept is intuitively easy to understand, but it has proven difficult to define. In medicine we evaluate quality of life basing on health-related factors, and the approach determines the impact of the disease on physical, psychological and social aspects of life and well-being [2].

To fully assess a patient's quality of life we should determine his or her mood, depending on the severity of symptoms of a disease or treatment, mental and physical health, and social functioning of the patient. Anxiety accompanies human beings throughout their lives and it is defined as a negative emotion connected with the anticipation of danger coming from outside or inside of the body.

\*Corresponding author: Eugen Wiktor Jan Krawczyk, Clinical Department of General and Trauma Surgery, Medical University of Silesia, Poland, Tel: 0048505158181; E-mail: w.krawczyk@interia.pl

Received December 12, 2015; Accepted February 27, 2016; Published March 04, 2016

Citation: Sedlak B, Lorenc Z, Zaniewski M, Krawczyk W, Majewski E. Quality of Life and Level of Anxiety in Patients after Gallbladder Surgery. Journal of Surgery [Jurnalul de chirurgie]. 2016; 12(1): 13-18 DOI:10.7438/1584-9341-12-1-4

**Copyright:** © 2016 Lorenc Z, et al. This is an open-access article distributed under the terms of the Creative Commons Attribution License, which permits unrestricted use, distribution, and reproduction in any medium, provided the original author and source are credited.

14 Sedlak B, et al.

Anxiety is the fear of anticipated threats, unpleasant for an individual, it is a negative emotion induced by a factor (situation or object), subjectively considered as threatening [4-6]. Symptoms of anxiety are divided into physiological, psychological and behavioural. The physiological include tachycardia, rapid breathing, high blood pressure, increased muscle tension, abdominal pain, and urinary incontinence. The mental symptoms are: fatigue, insecurity, low self-esteem, disengagement from interpersonal relations, cognitive disorders. Behavioural symptoms include restlessness, pointless activities, frequent position changes, twitches. In addition to those, we observe speech disorders and insomnia. In the medical literature there are no studies on the levels of anxiety in patients treated surgically for cholelithiasis [6,7].

# Aims of the Study

- 1. Assessment of quality of life in all its components (physical, mental, social, environmental) in patients undergoing cholecystectomy by laparoscopic and classical method.
- 2. Appraisal of the dynamics of changes in individual components of quality of life over time (from qualifying to operations and the postoperative period, up to 6 months after surgery).
- 3. Examining the factors that may affect quality of life, the treatment effect, and levels of anxiety (measured according to the STAI scale) in the period of time which was the subject of the analysis.

#### **Material and Methods**

The research was conducted in years 2006-2012. The study group consisted of 205 patients who underwent cholecystectomy. 105 people were enrolled for the research analysis, including 77 women and 28 men aged 27 to 72. Patient characteristics are listed in (Table I). The research study enrolled people treated at the Clinical Department of Surgery, County Hospital in Tychy. In the study patients operated on gallstone disease, cholecystitis (acute and chronic) and cholecystitis complications (for example pancreatitis) were included. Patients with metabolic disorders (hypercholesterolemia, obesity, diabetes) were also allowed. The analysis excluded patients with chronic diseases (e.g. stomach and bowel disorders, musculoskeletal disorders, mental illnesses, gallbladder cancer, other cancers), and pregnant women. Tests on selected patients were carried out before the operation, one month after surgery, and six months after the operation. The data obtained from the World Health Organization Quality of Life questionnaire WHOQOL BREF (Table II) and the Stare-Trait Anxiety Inventory STA1 was compared and evaluated using statistical methods (Table III).

The statistical analysis was carried out using Statistica 7.0. Calculations included the mean values, standard deviations, and medians of the studied parameters. The normality of the distribution was evaluated with the Kolmogorov–Smirnov test. In the case of normal distributions, the student's t-test for unpaired variables was used for comparisons between groups. In order to compare the results between time points the Wilcoxon test was used. The frequency of the studied traits was calculated. The statistical significance *level* was p<0.05.

Statements included in the scale are formulated in such a way that sometimes the highest anxiety level is indicated by 4, other time by 1. This prevents the participants from providing automatic answers and minimizes the impact of the *acquiescence* variable. The WHOQOL questionnaire makes it possible to obtain a profile of the quality of life in four domains (physical, psychological, social relationships, and environment). The scores reflect the individual's perception of the quality of life in these four areas. The greater the number of points on the scale, better the quality of life. The questionnaire contains 26 questions.

#### Results

During the study there was a statistically significant difference between the group of patients after laparoscopic cholecystectomy, and the group of patients who underwent classic treatment. The difference observed before the treatments in the areas of physical and mental characteristics was favourable to the patients operated on in the classical way. Similar relationships between groups in the areas of physical and mental characteristics were observed one month after surgery. However, 6 months after the operation there were no statistically significant differences in these areas between the two groups of patients. Patients who were treated by open cholecystectomy, just before surgery, declared a slightly higher quality of life in physical and mental areas, and this trend was evident even after a month. Table IV presents the results of the questionnaire WHOQOL-BREF, evaluating quality of life. Before surgery, and one month after, in the group operated on laparoscopically there were significantly lower values of quality of life, both physical and psychological, than in patients operated on by the open method. However, after 6 months, a statistically significant difference was observed in social relations for the benefit of patients operated on by the open method. In the areas of physical and mental health in the whole study group a statistically significant increase of quality of life was seen after 6 months, compared to the values before and one month after surgery. In the areas of physical and mental characteristics in the laparoscopic surgery group we observed a statistically significant increase in value after 6 months, compared to the state before and one month after surgery (Figure 1). In the group of patients operated on by the classical method a statistically significant increase in the quality of life was found in the scale of social relations only, after 6 months, compared to values obtained before and one month after surgery. Furthermore, it is noticeable that in this group no difference in the physical, psychological and environmental fields in all the surveyed points in time was observed (Figure 2).

In the physical and mental areas in the laparoscopic surgery group we have observed a statistically significant increase in value after 6 months compared to the state before and one month after (Figure 1). In the group of patients operated on by the open method a statistically significant increase in the quality of life was found only in the scale of social relations after 6 months compared to values obtained before and one month after surgery. Furthermore, it is worth noting that in this group no difference in the physical, psychological or environmental fields was observed in any of the periods researched (Figure 2).

To measure the level of anxiety in patients the STAI questionnaire was used and the results are given in Table V. After 6 months of treatment in the laparoscopic surgery group significantly lower anxiety symptoms were observed than in the group operated on by open cholecystectomy. Despite the lapse of six months almost half of the patients treated by open cholecystectomy felt anxiety (Figure 3). Higher levels of anxiety in patients 6 months after open cholecystectomy could be the result of persistent abdominal symptoms in the type of ZPC, concerns about the onset of late complications of laparotomy (ileus), scars, and illness recurrence.

Table I: Characteristics of patients.

		Altoget (n = 105		Laparos (n = 83)	Laparoscopy		Open cholecystectomy (n = 22)	
		N	%	N	%	N	%	
Śex	Female	77	72.7 %	61	73.5%	16	72.7 %	
Sex	Male	28	26.3 %	22	26.5%	6	26.3 %	
Age [years]		56.8 ± 11.8		55.9 ± 12.5		60.5 ± 8.7		
Comorbidities YES		67	63.8%	55	66.3%	12	63.8 %	

Table II: World Health Organization Quality of Life questionnaire WHOQOL

	I able II: V	Vorid Health Organization Quality of Life question	nnaire WHOQOL	
1. How satisfied are you with	the quality of your life?			
Very dissatisfied	Dissatisfied	Neither satisfied nor dissatisfied	Satisfied	Very satisfied
2. How happy you are for you				
Very dissatisfied	Dissatisfied	Neither satisfied nor dissatisfied	Satisfied	Very satisfied
		felt certain things in the past 2 weeks. cts you in doing what you want?		
At all	Little	Quite strongly	Very strongly	Extremely strongly
I. To what extent lead a norm	nal, everyday life depend	on any treatment?		
At all	Little	Quite strongly	Very strongly	Extremely strongly
5. How much do you enjoy li	fe?			
At all	Little	Quite strongly	Very strongly	Extremely strongly
6. To what extent do you feel	that your life has meaning	ng, significance?		
At all	Little	Quite strongly	Very strongly	Extremely strongly
7. How easily can you focus				
At all	Little	Quite easy	Very easy	Extremely easy
8. Do you feel safe in your da	-			
At all	Little	Average	Very safe	Extremely safe
9. How healthy you feel the a		T		
At All	Little health	Quite healthy	Very healthy	Extremely healthy
The following questions relate  10. Do you have enough force		were able to perform things in the past 2 weeks.  ormal life?		
At All	Little	Average	Almost enough	Enough
11. Are you ableto accept yo				
At all	Little	Average	Mostly	Completely
12. Do you have enough mor	_•	T		
At all	Little	Average	Almost enough	Enough
	<del>-</del>	n you need for everyday life?		0 1 11
At all	Little	Average	Mostly	Completley
		isure activities as you wanted to?	Al I I	F
At all	Little	Average	Almost enough	Enough
15. To what extent can you n	Bad	Noither good per had	Good	Vanyanad
Very bad		Neither good nor bad you felt in relation to the various spheres of life		Very good
16. How satisfied are you wit		you left in relation to the various spheres of the	iii tile past 2 weeks.	
Very dissatisfied	Dissatisfied	Neither satisfied nor dissatisfied	Satisfied	Very satisfied
				,
17. How satisfied are you wit				
Very dissatisfied	Dissatisfied	Neither satisfied nor dissatisfied	Very dissatisfied	Dissatisfied
18. How satisfied are you wit	h your ability to work (pa	nid or unpaid, at home)?		
Very dissatisfied	Dissatisfied	Neither satisfied nor dissatisfied	Very dissatisfied	Dissatisfied
19. How satisfied are you wit	h vourself?			
	Dissatisfied	Noither estisfied per discotiofied	Vary dispatisfied	Dispostisfied
Very dissatisfied		Neither satisfied nor dissatisfied	Very dissatisfied	Dissatisfied
20. How satisfied are you wit	h your personal relations	ships?		
Very dissatisfied	Dissatisfied	Neither satisfied nor dissatisfied	Very dissatisfied	Dissatisfied
21. How satisfied are you wit	h your sex life?			
Very dissatisfied	Dissatisfied	Neither satisfied nor dissatisfied	Very dissatisfied	Dissatisfied
			very dissatisfied	Dissutisfied
22. How satisfied are you wit		e trom your triends?		
Very dissatisfied	Dissatisfied	Neither satisfied nor dissatisfied	Very dissatisfied	Dissatisfied
23. How satisfied are you wit	h the conditions in which	າ you live?		
Very dissatisfied	Dissatisfied	Neither satisfied nor dissatisfied	Very dissatisfied	Dissatisfied
			,	
24. How satisfied are you wit				
Very dissatisfied	Dissatisfied	Neither satisfied nor dissatisfied	Very dissatisfied	Dissatisfied
25. How satisfied are you wit	h its ability to move up?			
	Dissatisfied	Neither satisfied nor dissatisfied	Very dissatisfied	Dissatisfied
Very dissatisfied	Dissalisticu			
•		2 weeks you felt some conditions.		
The following question refers to	how often during the last	2 weeks you felt some conditions. feelings such as sadness, dejection, anxiety,	depression?	

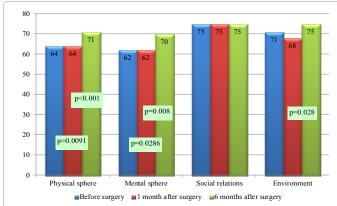
16 Sedlak B, et al.

Table III: The questionnaire STA1

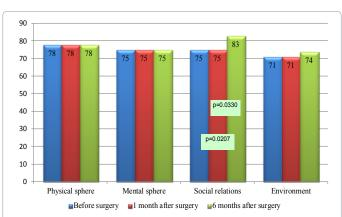
		Definitely not	Rather not	Rather yes	Definitely yes
1.	I am calm	1	2	3	4
2.	I feel safe	1	2	3	4
3.	I am tight	1	2	3	4
4.	I am resentful	1	2	3	4
5.	I feel at ease	1	2	3	4
6.	I am depressed	1	2	3	4
7.	I worry if something bad happens	1	2	3	4
8.	I feel rested	1	2	3	4
9.	I feel anxiety	1	2	3	4
10.	I am comfortable	1	2	3	4
11.	I feel confident	1	2	3	4
12.	I'm nervous	1	2	3	4
13.	I'm jittery	1	2	3	4
14.	I am "undermined"	1	2	3	4
15.	I am relaxed	1	2	3	4
16.	I'm happy	1	2	3	4
17.	I'm worry	1	2	3	4
18.	I feel overly excited	1	2	3	4
19.	I am joyful	1	2	3	4
20.	I am pleasant	1	2	3	4

Table IV: Quality of Life questionnaire WHOQOL

		Totally (n=105)		Laparoscopic surgery (n=83)			Open surgery (n=22)			Comparison of	
		śr	mediana	SD	śr	mediana	SD	śr	mediana	SD	methods
	Physical sphere	67	64	13	65	64	13	73	78	13	0.0033
Dd	Mental sphere	65	62	13	63	62	13	71	75	12	0.0105
Przed operacją	Social relations	76	75	13	76	75	13	77	75	12	NS
	Environment	70	71	13	69	71	14	70	71	10	NS
	Physical sphere	65	67	14	63	64	13	76	78	14	<0.001
	Mental sphere	64	62	14	62	62	14	72	75	12	0.0038
1 miesiąc po operacji	Social relations	74	75	14	73	75	14	77	75	13	NS
	Environment	68	70	15	67	68	15	71	71	12	NS
	Physical sphere	71	71	15	70	71	15	76	78	14	NS
	Mental sphere	69	70	15	68	70	16	72	75	13	NS
6 miesiący po operacji	Social relations	75	75	15	74	75	16	82	83	12	0.0366
	Environment	71	75	14	71	75	15	73	74	12	NS



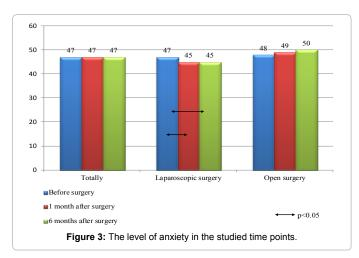
**Figure 1:** Comparison of quality of life in questionnaire WHOQOL – BREF in a group after laparoscopic surgery in the studied time points.



**Figure 2:** Comparison of quality of life in questionnaire WHOQOL – BREF in a group after open surgery in the studied time points.

Table V: Stare-Trait Anxiety Inventory STA1

	Totally (n=			D5) Laparoscopic surgery (n=83)				surgery	(n=22)	Comparison of methods
	śr	mediana	SD	śr	mediana	SD	śr	mediana	SD	Comparison of methods
Before surgery	47	47	9	46	47	10	48	48	6	NS
1 month after surgery	45	47	9	44	45	10	48	49	6	NS
6 months after surgery	44	47	9	42	45	9	49	50	4	0.0059



## Discussion

The analysis of quality of life in the studied groups has shown that patients undergoing laparoscopic treatment show higher quality of life 6 months after surgery. The explanation of this fact can be the lesser surgical trauma they suffer, shorter hospitalization, and faster recovery. The fact that these patients presented less symptoms of ZPC is also significant. Better quality of life in the field of social relationships in patients operated on by the classical method after 6 months of treatment, compared to those treated by the laparoscopic method is intriguing. It seems that the sum of unpleasant experiences related to the operation, greater physical and mental suffering caused by prolonged hospital stays, and consequently subsequent return to full health, increase the patients' endurance. The patients in question could re-evaluate their social relationships and see them in a slightly better light than before the operation. Budzynski notes that the quality of life of patients after laparoscopic cholecystectomy improves sooner than after classical surgery. Laparoscopic cholecystectomy allows for a shorter hospital stay, faster return to full activity and less pain in the postoperative period than classical cholecystectomy [8]. Carraro shows higher quality of life in patients after laparoscopic cholecystectomy, as compared to the classical method. The development of the laparoscopic technique radically changed the treatment of cholelithiasis and cholecystitis. The result is obviously clinically beneficial to patients. Over the years the implementation of laparoscopic cholecystectomy has reduced the number of complications and mortality rates of patients undergoing surgery. The collected data confirms the positive assessment of the quality of life after laparoscopic cholecystectomy is performed. The increasing rate of quality of life after laparoscopic cholecystectomy is higher than in open surgery. Higher satisfaction rate for surgical scars after surgery has also been conformed [9]. Matovic confirms the results implicating that the quality of life in patients treated by laparoscopic cholecystectomy is higher than the quality of life in patients operated on by open cholecystectomy. Fitness, emotional state, and social activity, are much better in patients treated by laparoscopic cholecystectomy. Comparative study between laparoscopic cholecystectomy and open surgery, depending on the aspects of quality of life, confirms the advantage of laparoscopy as compared to the open cholecystectomy method [10]. Kaska conducted a review of the available databases, Medline and PubMed, for medical literature describing the quality of life after surgery and classic laparoscopic treatment. Based on 30 items which implement a standardized questionnaire, he concludes that the quality of life questionnaire does not appear to be the most appropriate tool which can be used for comparing, in this case, not even two operational procedures, but only two accesses per open and laparoscopy procedure. He writes that the Quality of Life Survey is a research instrument especially important in chronic diseases, such as chronic pain, chronic pancreatitis, and cancer. Finally, the author stresses that in the majority of patients video scope procedures provide favourable postoperative quality of life compared to the open surgery [11]. Lachiński et al. [12] present the position that the assessment of quality of life after several years of treatment is not critical for differentiating the results of treatment using open and minimally invasive methods. Quality of life in that period of time is affected by many factors independent from the operation, such as comorbidities, socioeconomic status, and life problems. Quintana et al. [13] analysed clinical material of 6 large hospitals in Spain, where the quality of life parameters were studied before and three months after surgery in groups with clear indications for cholecystectomy. In the group of symptomatic cholelithiasis, after surgery, there was a significant improvement in all parameters in assessing the quality of life. In patients after cholecystectomy, who before surgery did not report pain, quality of life has not changed. This allows the reader to conclude that asymptomatic patients are not good candidates for cholecystectomy, by any method [14].

Nilsson and Ros compared the quality of life in a group of 724 patients treated with cholecystectomy by mini laparotomy with 362 treated laparoscopically. Quality of life was significantly lower in the mini-laparoscopy group in a week after surgery, while after one month and one year after the procedure there were no differences in both groups. Li et al. [15] monitored quality of life 2, 5, 10 and 16 weeks after surgery. The patients were treated for uncomplicated cholelithiasis, 25 were treated laparoscopically and 26 by open surgery. The authors demonstrated that quality of life before surgery in the group operated on laparoscopically was low. Then the patients' emotional state and physical fitness were significantly increased after 2, 5, and 10 weeks after surgery. In the group of patients operated on by the classical method, improvement in quality of life was not observed. 16 weeks after surgery there was no apparent difference in quality of life between the groups [16].

Räsänen assesses the quality of life 4, 6 and 12 months after surgery, stating that an increase was observed in just four months. It shows that in order to assess the full effect of gastroenterological surgery by measuring quality of life we need 12 months [17].

Topçy Ö and Karakaya studied the patients' quality of life for more than three years after the procedure, concluding a better quality of life after laparoscopic cholecystectomy than the classical. The study, however, has met with criticism due to the fact that during a longer observation period a patient's state of health may change due to new illnesses occurring at the time [18].

In some studies of quality of life there was no statistical difference between laparoscopic and open cholecystectomy [18].

#### Conclusion

The percentage of continuing abdominal symptoms and their severity during the half-year period after the laparoscopic procedure is comparable with the percentage of symptoms continuing after classical technique treatments. During the postoperative period, better

18 Sedlak B, et al.

comfort and higher quality of life are observed in comparison with the preoperational period, especially concerning the patients' physical and mental performance. Despite treatments applied, dyspeptic symptoms continue in some of the patients. Post cholecystectomy syndrome has been observed in 37.2% of the patients following gallbladder removal. PC symptoms were significantly less commonly observed in patients treated with the laparoscopic method. The symptoms of PC were more frequently observed in women than in men.

In patients undergoing laparoscopic surgery higher quality of life was observed after a 6 months follow-up, compared to patients who underwent classic surgery. The level of anxiety of patients after laparoscopic cholecystectomy is lower. After 6 months, patients undergoing laparoscopic surgery were significantly less likely to feel anxious, which was indicated in the STA questionnaire. Patients in the open cholecystectomy group declared, after 6 months, higher quality of life only in the field of social relations.

#### **Conflicts of interest**

The authors declare that they have no conflicts of interest.

#### References

- Krawczyk M (2005) Gallbladder and bile ducts. W: Noszczyk W (red) Surgery Warsaw: PZWT 821-838.
- Dawiskiba J, Czopnik P, Bednarz W (2002) Modern methods of diagnosis and treatment of cholelithiasis in light of their historical development and obtained results. Gastroenterology Pol 9: 153-160.
- Ćwik G, Wallner G, Andrzejewski W (2003) The problem of gallstone disease in patients after hemicolectomies. Polish Journal of Surgery 75: 1168-1177.
- Kaska L, Sledzinski Z, Kobiela J (2006) Quality of life after laparoscopic and open surgery. Videosurgery 2: 77-86.
- Caumo W, Schmidt AP, Schneider CN, Bergmann J, Iwamoto CW, et al. (2001)
  Risk factors for preoperative anxiety in adults. Acta Anaesthesiol Scand 45:
  298-307

- Romanik W, Kański A, Soluch P (2009) Questionnaires and declarative level of anxiety of patients before surgery. Anesthesiology and Intensive Care XLI 2: 94-99
- Kaluzynski M, Kocur J (2004) The level of anxiety as a state or characteristics
  of patients with ischemic heart disease or hypertension. The Art of Therapy
  10: 23-29
- Budzyński A, Bobrzyński A, Duda K (1997) Posttraumatic metabolism caused by laparoscopic and classical cholecystectomy. Polish Journal of Surgery. 69: 489-495
- Carraro A, Dania El, Florian B (2011) Health-related quality of life outcomes after cholecystectomy. World J Gastroenterol.17: 4945-4951
- Matovic E, Hasukic S, Ljuca F, Halolovic H (2012) Quality of life in patients after laparoscopic and open cholecystectomy. Med Arh 66: 97-100.
- Górecki W, Krysta M, Wojciechowski P (2003) Intraoperative Choleangiography in laparoscopic cholecystectomy in children. Videosurgery. 36-38.
- Lachinski A, Vingerhoets A, Markuszewska-Proczko M, et al. Long-term quality-of-life assessment after laparoscopic and classic cholecystectomy. Surg Endosc 18: 1152-1153.
- Quintana JM, Cabriada J, Aróstegui I, Oribe V, Perdigo L et al. (2005) Healthrelated quality of life and appropriateness of cholecystectomy. Ann Surg 241: 110-118.
- 14. Nilsson E, Ros A, Rahmqvist M, Backman K, Carlsson P et al. (2004) Cholecystectomy, costs and health-related quality of life: a comparison of two techniques. Int J Qual Health Care 16: 473-482.
- 15. Chen Li, Tao Si-Feng, Xu Yuan, Fang F, Peng SF et al.(2005) Patients'quality of life after laparoscopic or open cholecystectomy. J Zhejiang Univ Sci 7: 678-681.
- Rasanen JV, Niskanen MM, Miettinen P,Sintonen H, Alhava E et al. (2001) Health-related quality of life before and after gastrointestinal surgery. Eur J Surg 167: 419-425.
- Topeu O, Karakayali F, Kuzu MA, Ozdemir S, Erverdi N, et al. (2003) Comparison of long-term quality of life after laparoscopic and open cholecystectomy. Surg Endosc 17: 291-295.
- Terlecka J, Majewski WD (2007) An investigation of the quality of life of female patients operated by laparoscopic or open way for uncomplicated cholecystolithiasis. AnnAcad Med Stetin 53: 43-52.