

**Open Access** 

## Optimization of EMS Mutagenesis on Petunia for TILLING

#### Jiang P\*, Chen Y and Wilde HD<sup>1</sup>

Horticulture Department, University of Georgia, Athens, Georgia, USA

#### Abstract

The development of a chemically-mutagenized population of Petunia hybrida could enable the identification of novel alleles for crop improvement. Conditions were determined for mutagenizing petunia with ethyl methanesulfonate (EMS), while minimizing deleterious effects on viability and fertility. A mutagenized population of the doubled haploid *P. hybrida* line 'Mitchell Diploid' was developed as a resource for TILLING. Three mutagenesis parameters were investigated in this study: the imbibition of seeds prior to EMS treatment, the EMS concentration, and EMS exposure time. Based on these results, the mutagenesis of 2000 petunia seeds for TILLING was conducted with a 12 hour imbibition followed by exposure to 0.1% EMS for 12 hours.

**Keywords:** Mutation breeding; Ethyl methanesulfonate; TILLING; Petunia

#### Introduction

Mutagenesis has been used to introduce genetic variation in ornamental plants for several decades [1,2]. More than 560 ornamental varieties from 41 plant species have been officially released from mutation breeding programs [3]. Generally, plants with novel traits were identified phenotypically from large, mutagenized populations. More recently, DNA screening techniques such as TILLING [4] have been developed that allow mutagenized populations to be analyzed genetically, before trait expression. The combination of mutagenesis and DNA screening has enabled the identification of novel alleles in model plants [5] and horticultural species [6].

Petunia hybrida Vilm is an interspecific hybrid that is both a topselling ornamental [7] and a genetic model [8] Mutagenesis of this herbaceous ornamental can be a useful tool for crop improvement and basic research. A potential application of mutagenesis is in the development of petunias with resistance to pathogens that can infect plants during commercial propagation, including powdery mildew [9] and potyviruses [10,11]. Resistance to powdery mildew and potyviruses can be conferred by mutations in specific genes, which have been targets for TILLING in other crop species [12,13]. The TILLING of petunia for mutant alleles in light signaling and anthocyanin metabolism genes was recently reported [14]. There are published protocols for the mutagenesis of petunia with ethyl methanesulphonate (EMS), but they vary in terms of concentration (0.1% to 0.5%), exposure time (10 to 24 hours), and seed pre-treatment [15-17]. In this paper, we describe the optimization of mutation parameters, the development of an EMSmutagenized population that could facilitate TILLING.

#### Materials and Methods

#### Mutagenesis treatments

Mutagenesis experiments were conducted with seeds of the doubled haploid cultivar *Petunia hybrida* 'Mitchell Diploid'. Three parameters were examined factorially: pre-treatment imbibition (2 treatments), EMS concentration (4 levels), and EMS exposure time (3 intervals). For each of the 24 treatments, there were 3 replicates of 24 seeds. Prior to exposure to EMS (Fluka, USA), seeds were either not treated or were imbibed in 500  $\mu$ l of sterile deionized water for 12 h in the dark with mild shaking (45 rpm) at room temperature. EMS concentrations (0, 0.1, 0.2 and 0.3% v/v) were tested by adding an appropriate volume of freshly-prepared 0.5% EMS to the imbibed seeds. The seeds were

then incubated in the dark at room temperature for 6 h, 12 h or 24 h with mild shaking (45 rpm). After EMS treatment, the seeds were rinsed 10 times with 1 ml of sterile deionized water and sown in 72 well trays containing soil (Fafard 3B potting mix). Individual seedling were transplanted to pots ( $4 \times 4 \times 6$  inch) and maintained in 16 hour daylight greenhouse (latitude 33.95N and longitude -83.378W).

#### Mutagenesis data and statistical analysis

For the EMS treatments, a two-factor/one block experimental design was used with imbibition time as a block. Plants were evaluated 10 days after sowing for seed germination and 30 days after sowing for flower number. Analysis of variance (ANOVA) of the obtained data and regression analysis were conducted using Sigma Plot software.

#### Evaluation of the genotoxic effect

Genome damage was indirectly evaluated by the effect of the mutagen treatments on developmental and physiological parameters in time course analyses from 1 to 30 days after sowing (DAS) and at 15 and 30 DAS for the following characteristics: seed germination (%), height (mm), flower number and anther quality. Data were individually scored and statistically analyzed by ANOVA and regression analyses.

### **Results and Discussion**

#### **Optimization of EMS mutagenesis**

Procedures for EMS mutagenesis of *P. hybrida* were optimized to balance high mutation frequency with plant viability and fertility. Three mutagenesis parameters were investigated: the imbibition of seeds prior to EMS treatment, the EMS concentration, and EMS exposure time. The results of combinations of these factors on germination frequency and flower number are shown in Figures 1 and 2, respectively, with summary statistics in Tables 1 and 2. The effect of seed imbibition

\*Corresponding author: Jiang P, Horticulture Department, University of Georgia, Athens, Georgia, USA 30602, Tel: 1-706-201-9609; E-mail: pjiang@uga.edu

Received: August 27, 2014; Accepted: September 23, 2014; Published: September 23, 2014

Citation: Jiang P, Chen Y, Wilde HD (2014) Optimization of EMS Mutagenesis on Petunia for Tilling, Ethiopia. Adv Crop Sci Tech 2: 141. doi:10.4172/2329-8863.1000141

**Copyright:** © 2014 Jiang P, et al. This is an open-access article distributed under the terms of the Creative Commons Attribution License, which permits unrestricted use, distribution, and reproduction in any medium, provided the original author and source are credited.

#### Citation: Jiang P, Chen Y, Wilde HD (2014) Optimization of EMS Mutagenesis on Petunia for Tilling, Ethiopia. Adv Crop Sci Tech 2: 141. doi:10.4172/2329-8863.1000141

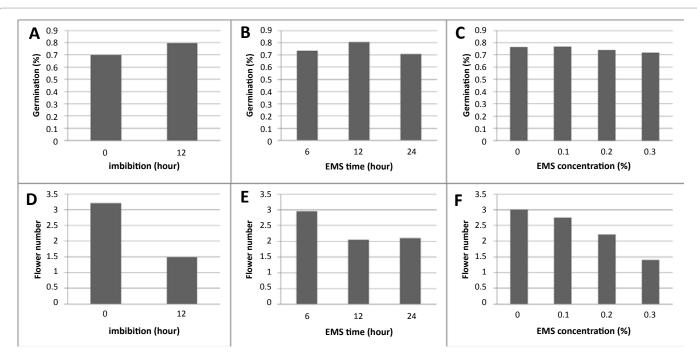
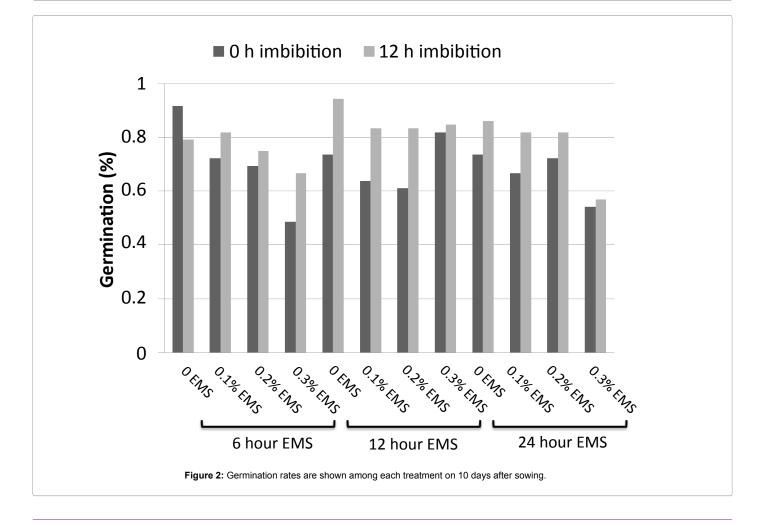


Figure 1. A-C. Germination rates are shown among different imbibition time, EMS treatment time and EMS concentration on 10 days after sowing. D-F. Flower numbers are shown among different imbibition time, EMS treatment time and EMS concentration on 30 days after sowing.



Page 2 of 4

#### Citation: Jiang P, Chen Y, Wilde HD (2014) Optimization of EMS Mutagenesis on Petunia for Tilling, Ethiopia. Adv Crop Sci Tech 2: 141. doi:10.4172/2329-8863.1000141

prior to mutagenesis was significant for both germination and flower number. EMS concentration and exposure time had significant effects on flower number, but not on germination. After a 12 h exposure to EMS, the average number of fruit per plant decreased from 2.7 capsules in controls to 0.6, 0.2, and 0 capsules in treatments with 0.1%, 0.2%, and 0.3% EMS, respectively. Based on these results, the mutagenesis of 2000 petunia seeds was conducted with a 12 hour imbibition followed by exposure to 0.1% EMS for 12 hours. After flowering, the M1 plants were self-fertilized manually to produce the M2 generation. More than 1000 M2 plants were generated from M1 seeds.

#### Overall characteristics of P. hybrida mutagenized populations

The petunia seed germination and flower number were significantly affected by the mutagen dosage, treatment time and imbibition time of EMS. Fifteen days after germination, plant height was investigated. The plant heights are negatively affected by increased mutagen dosage of EMS (Figure 3). The plant height of 12 hour EMS treatment among different dosages presented linear correlation coefficients, 99.8% for 12 hour EMS treatment at 99% of probability. Thirty days after germination, anther qualities on each plant were investigated. The anther quality has been classified as four ranks. The quality decrease when the mutagen dosage increase and the longer exposure time (Figure 4).

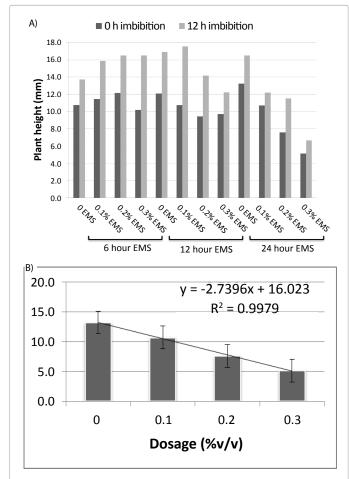


Figure 3. A. Plant heights are shown among each treatment on 15 days after sowing. B. The plant height of 12 hour EMS treatment among different dosages presented linear correlation coefficients, 99.8% for 12 hour EMS treatment at 99% of probability.

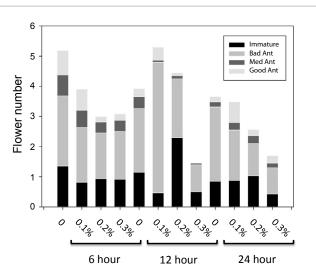


Figure 4: Anther qualities are shown among different imbibition time, EMS treatment time and EMS concentration on 30 days after sowing. Immature: all five anthers are yellow green and not fully developed. Bad Anther (Bad Ant): some of filaments are not straight. Microsporangia are not fully developed. Light yellow pollen looks dry and unhealthy. Medium Anther (Med Ant): most of anthers are fully developed. Yellow pollen covered surface of anthers. Good Anther (Good Ant): all five anthers are fully developed. Dark yellow round pollen covered surface of all five anthers.

Source	DF	SS	MS	F
Imbibition (IMB)	1	0.066544	0.066544	12.73 **
EMS exposure (EXP)	2	0.019351	0.009675	1.85 ns
EMS concentration (CONC)	3	0.003558	0.001186	0.23 ns
IMB x EXP	2	0.012402	0.006201	1.19 ns
IMB x CONC	3	0.064162	0.021387	4.09 *
EXP x CONC	6	0.120158	0.020026	3.83 *
Error	6	0.031369	0.005228	
Total	23	0.317544		

**Table 1:** Analysis of variance of effect of mutagenesis parameters on seed germination (day 10). \*P = 0.05; \*\*P = 0.01; ns = not significant.

Source	DF	SS	MS	F
Imbibition (IMB)	1	18.6345	18.6345	46.38 **
EMS exposure (EXP)	2	4.2732	2.1366	5.32 *
EMS concentration (CONC)	3	8.1507	2.7169	6.76 *
IMB×EXP	2	0.0175	0.0088	0.02 ns
IMB×CONC	3	2.0912	0.3485	0.87 ns
EXP×CONC	6	2.3546	0.7849	1.95 ns
Error	6	2.4107	0.4018	
Total	23	37.9324		

Table 2: Analysis of variance of effect of mutagenesis parameters on flower number (day 30). \*P=0.05; \*\*P=0.01; ns =not significant.

The conditions for EMS mutagenesis of *Petunia hybrida* 'Mitchell Diploid' were optimized in preparation for the development of a mutagenized population. Protocols for petunia mutagenesis have been published previously [15-17], but there is little consensus in procedures. This may be related to differences in genotypes. The optimized parameters described in the present work most closely resemble those of Berenschot et al. [15], who used a 14-hour seed imbibition followed by 24 hours of exposure to 0.1% EMS. In their study, EMS concentration had only minor effects on viability after

15 days, but seed capsule production was reduced by 25% with 0.25% EMS [15]. In our hands, treatment of seeds with 0.2% EMS reduced the number of capsules by 79.8%. The application of our EMS mutagenesis protocol to 2000 petunia seeds and manual fertilization of the resulting plants produced an M2 population suitable for TILLING [18].

In order to increase the likelihood of inducing distinct types of genetic variation in *P. hybrida*, a protocol was developed for mutating petunia with EMS while minimizing deleterious effects on viability and fertility. A mutagenized population was produced that is suitable for screening by genetic techniques such as TILLING [19-21].

#### Acknowledgement

We would like to thank Dr. David Clark (University of Florida) for providing *Petunia hybrida* 'Mitchell Diploid' seeds used in this research.

#### References

- Schum A, (2003) Mutation breeding in ornamentals: an efficient breeding method? Acta Hort. 612:47-60.
- Jain MS, (2006) Mutation-assisted breeding for improving ornamental plants. Acta Hort. 714:85-98.
- Ahloowalia BS, Maluszynski M, Nichterlein K (2004) Global impact of mutationderived varieties. Eupytica 135: 187-204.
- McCallum CM, Comai L, Greene EA, Henikoff S (2000) Targeting induced local lesions IN genomes (TILLING) for plant functional genomics. Plant Physiol 123: 439-442.
- Dalmais M, Antelme S, Ho-Yue-Kuang S, Wang Y, Darracq O, et al. (2013) A TILLING Platform for Functional Genomics in Brachypodium distachyon. PLoS One 8: 65503.
- Wilde HD, Chen Y, Jiang P, Bhattacharya A, (2012) Targeted mutation breeding of horticultural plants. Emir. J. Food. Agric. 24: 31-41.
- 7. USDA-NASS, (2009). Census of Horticultural Specialties.
- Gerats T, Vandenbussche M (2005) A model system for comparative research: Petunia. Trends Plant Sci 10: 251-256.

Citation: Jiang P, Chen Y, Wilde HD (2014) Optimization of EMS Mutagenesis

on Petunia for Tilling, Ethiopia. Adv Crop Sci Tech 2: 141. doi:10.4172/2329-

- Kiss L, Jankovics T, Kovács GM, Daughtrey ML, (2008) Oidium longipes, and a new powdery mildew fungus on petunia in the USA: A potential threat to ornamental and vegetable solanaceous crops. Plant Disease 92: 818-825.
- 10. Lesemann DE, (1996) Viruses recently detected in vegetatively propagated Petunia. Acta Hort.
- Feldhoff A, Wetzel T, Peters D, Kellner R, Krczal G (1998) Characterization of petunia flower mottle virus (PetFMV), a new potyvirus infecting Petunia x hybrida. Arch Virol 143: 475-488.
- Gottwald S, Bauer P, Komatsuda T, Lundqvist U, Stein N (2009) TILLING in the two-rowed barley cultivar 'Barke' reveals preferred sites of functional diversity in the gene HvHox1. BMC Res Notes 2: 258.
- Piron F, Nicolaï M, Minoïa S, Piednoir E, Moretti A, et al. (2010) An induced mutation in tomato eIF4E leads to immunity to two potyviruses. PLoS One 5: e11313.
- Berenschot AS, Quecini V (2013) A reverse genetics approach identifies novel mutants in light responses and anthocyanin metabolism in petunia. Physiol Mol Plant Path. 1-13
- Berenschot AS, Zucchi MI, Tulmann-Neto A, Quecini V (2008) Mutagenesis in Petunia x hybrida Vilm and isolation of a novel morphological mutant. Braz. J. Plant Physiol. 20: 95-103
- Kashikar SG, Khalatkar AS, (1981) Breeding for flower color in Petunia hybrida Hort. Acta Hort. 111:35-40.
- Napoli CA, Ruehle J, (1996) New mutations affecting meristem growth and potential in Petunia hybrida Vilm. Journal of Heredity 87: 371-377.
- Jiang P, Chen Y, Wilde HD, (2013) Induction of variation in the petunia MIo gene for resistance to powdery mildew (abstract). HortScience 48: S290.
- Kulkarni RN, Sreevalli Y, Baskaran K, Kumar S, (2001) The mechanism and inheritance of intraflower self-pollination in self-pollinating variant strains of periwinkle. Plant breeding 120: 247-250.
- Iwata F, Ohashi Y, Ishisaki I, Picco LM, Ushiki T (2013) Development of nanomanipulator using a high-speed atomic force microscope coupled with a haptic device. Ultra microscopy 133: 88-94.
- Pavan S, Jacobsen E, Visser RG, Bai Y (2010) Loss of susceptibility as a novel breeding strategy for durable and broad-spectrum resistance. Mol Breed 25: 1-12.

# Submit your next manuscript and get advantages of OMICS Group submissions

#### Unique features:

- User friendly/feasible website-translation of your paper to 50 world's leading languages
- Audio Version of published paper Digital articles to share and explore

- Special features:
- 350 Open Access Journals
- 35,000 editorial team
- 21 days rapid review process
  Quality and auick editorial, review and publication processing
- Indexing at PubMed (partial), Scopus, EBSCO, Index Copernicus and Google Scholar etc
- Sharing Option: Social Networking Enabled
- Authors, Reviewers and Editors rewarded with online Scientific Credits Better discount for your subsequent articles
- Submit your manuscript at: http://www.omicsonline.org/submission

8863,1000141

#### Page 4 of 4